

This discussion paper is/has been under review for the journal Atmospheric Chemistry and Physics (ACP). Please refer to the corresponding final paper in ACP if available.

Anthropogenic influence on biogenic secondary organic aerosol

C. R. Hoyle^{1,2}, M. Boy³, N. M. Donahue⁴, J. L. Fry⁵, M. Glasius⁶, A. Guenther⁷, A. G. Hallar⁸, K. Huff Hartz⁹, M. D. Petters¹², T. Petäjä³, T. Rosenoern¹¹, and A. P. Sullivan¹⁰

Discussion Paper

Discussion Paper

Discussion Paper

Full Screen / Esc

ACPD

10, 19515-19566, 2010

Anthropogenic influence on biogenic SOA

C. R. Hoyle et al.

Title Page

Introduction **Abstract**

Conclusions References

> **Tables Figures**

Back

Printer-friendly Version

¹Institute for Atmospheric and Climate Science, ETH Zurich, Switzerland

²Department of Geosciences, University of Oslo, Norway

³Department of Physics, University of Helsinki, P.O. Box 64, 00048 Helsinki, Finland

⁴Carnegie Mellon University, Center for Atmospheric Particle Studies, Pittsburgh, PA 15213, USA

⁵Chemistry Department, Reed College, Portland, OR, 97202, USA

⁶Department of Chemistry, Aarhus University, 8000 Aarhus C, Denmark

⁷National Center for Atmospheric Research, P.O. Box 3000, Boulder, CO, USA

⁸Desert Research Institute, Storm Peak Laboratory, P.O. Box 882530, Steamboat Springs, Colorado, USA

Department of Chemistry & Biochemistry, 224 Neckers Hall, Southern Illinois University, Carbondale, IL 62901, USA

¹⁰ Colorado State University, Department of Atmospheric Science, Fort Collins, CO 80523, USA

¹¹ Environmental Chemistry, Engineering Sciences Lab 230, Harvard, Cambridge, MA 02138, USA

¹² North Carolina State University, Marine Earth and Atmospheric Sciences, Raleigh, NC 27695, USA

Received: 10 August 2010 - Accepted: 12 August 2010 - Published: 19 August 2010

Correspondence to: C. R. Hoyle (christopher.hoyle@env.ethz.ch)

Published by Copernicus Publications on behalf of the European Geosciences Union.

ACPD

10, 19515–19566, 2010

Anthropogenic influence on biogenic SOA

C. R. Hoyle et al.

Title Page

Abstract Introduction

Conclusions References

Tables Figures

Back

Full Screen / Esc

Close

Printer-friendly Version



Because of the climate and air quality effects of organic aerosol, it is important to quantify the influence of anthropogenic emissions on the aerosol burden, both globally and regionally, and both in terms of mass and number. Methods exist with which the fractions of organic aerosol resulting directly from anthropogenic and biogenic processes can be estimated. However, until now, the possible anthropogenic enhancement of secondary organic aerosol formation from naturally emitted precursors has not been explicitly accounted for. Here, we describe the mechanisms through which such an effect may occur and suggest methods suitable to detect it in measurements. An examination of published data reveals qualitative support for the existence of the enhancement effect.

Introduction

Organic material can comprise a significant fraction of particulate aerosol mass at urban and remote locations (e.g. Chow et al., 1994; Malm et al., 1994; Andrews et al., 2000; Zhang et al., 2006; Jimenez et al., 2009). The last decade saw significant improvements in the characterisation of organic aerosols and the understanding of their sources and impacts on the environment. This research has provided insight into the contribution of organics to fine particulate matter, and thus potentially negative health effects (Ostro and Chestnut, 1998). Organic aerosols play an important role in the climate system. They affect the Earth's radiation balance directly by scattering sunlight, but also indirectly through their role as cloud condensation nuclei (CCN) (Twomey, 1974; Twomey et al., 1984; Albrecht, 1989; Charlson et al., 1992; Chuang et al., 1997; Adams et al., 2001; Hansen and Sato, 2001; Schulz et al., 2006). Further, the presence of organic species in atmospheric aerosol can affect the hygroscopicity and the ability of internally mixed aerosol particles to serve as CCN (Corrigan and Novakov, 1999; Prenni et al., 2001; Giebl et al., 2002; Raymond and Pandis, 2002; Kumar et al.,

ACPD

Discussion Paper

Discussion Paper

Discussion Paper

Discussion Paper

10, 19515-19566, 2010

Anthropogenic influence on biogenic SOA

C. R. Hoyle et al.

Figures

Title Page Introduction **Abstract** Conclusions References **Tables** Back

Printer-friendly Version

Full Screen / Esc

Interactive Discussion



Discussion Paper

Discussion Paper

Discussion Paper

Discussion Paper

10, 19515-19566, 2010

Anthropogenic influence on biogenic SOA

ACPD

C. R. Hoyle et al.

Title Page Introduction **Abstract** Conclusions References **Figures** T⋖ **Back**

Full Screen / Esc

Printer-friendly Version Interactive Discussion



The role of organic aerosols in visibility-reducing haze on the regional scale (e.g. Tanner, 2000) has also been examined. Because of the effects of organic aerosols on air quality and climate, it is desirable to separate the anthropogenic contribution from the natural background, to guide future regulatory measures that may be implemented in order to lower emissions contributing to the organic aerosol burden. Usually, regulation targets the control of various kinds of emissions such as SOA precursors, nitrogen oxides (NO_v), particulate matter mass, or sulphate mass. Before implementing emission controls, chemistry models at a range of scales are used to assess the effect of changes in emissions on the organic aerosol burden. In large scale chemical transport models, organic aerosols have commonly been classified in two groups; essentially non-volatile species emitted as aerosols (primary organic aerosol, or POA), and the volatile compounds which oxidize and then partition to the condensed phase in the atmosphere (secondary organic aerosol, or SOA) (e.g. Chung and Seinfeld, 2002; Tsigaridis and Kanakidou, 2003; Hoyle et al., 2007). Recently, POA has been shown to be, if anything, more volatile than SOA (Robinson et al., 2007; Huffman et al., 2009), but the designation of POA as un-reacted and generally reduced primary emissions is still valid (Donahue et al., 2009). Starting from an experimental point of view, Fuzzi et al. (2006) introduced a source-based classification of anthropogenic POA (APOA) and anthropogenic SOA (ASOA) and proposed a set of measurable distinguishing characteristics of the carbonaceous particles in these groups. Sources of anthropogenic OA include not only aerosol mass from fossil fuel combustion, but also from meat cooking, biomass burning, the use of biofuels, and other human activities that lead to the emission of both fossil and modern (i.e. not fossil) volatile organic carbon. Consequently, one must separate modern OA into biogenic and anthropogenic fractions. However, even determining a fraction of modern VOC that is actually emitted through anthropogenic activities does not capture the whole human influence on the organic aerosol budget, as it ignores any possible enhancement, through anthropogenically emitted compounds, of SOA formation from true biogenic precursors.

Discussion Paper

Conclusions

References **Figures**

ACPD

10, 19515–19566, 2010

Anthropogenic influence on biogenic

SOA

C. R. Hoyle et al.

Title Page

Tables

Abstract

Introduction





Back

Full Screen / Esc

Printer-friendly Version

Interactive Discussion



In this paper we summarize the various feedbacks between anthropogenic activities and BSOA formation, and we describe methods for separating SOA due to the different sources. In Sect. 2 we discuss the mechanisms through which anthropogenic emissions may influence the formation of SOA from naturally emitted precursors. Section 3 presents the various methods which are used to attribute observed organic aerosol to a source, while in Sect. 4 we discuss the available observations that are suitable for detecting the enhancement effect. Section 5 presents a summary and conclusions.

Mechanisms for an anthropogenic effect on BSOA

Partitioning

Possibly the most obvious effect of anthropogenic emissions on BSOA is through a modification of the gas to condensed-phase partitioning. Most condensed-phase products formed in the first-generation oxidation step of biogenic volatile organic compounds (BVOC) are sufficiently volatile to evaporate fully within 16s at 75°C (An et al., 2007), suggesting that these compounds have saturation vapour pressures (p_{sat}) similar to pinic acid (Bilde and Pandis, 2001; An et al., 2007). Lower vapour pressure compounds, however, may also form when the reaction proceeds at low precursor mass concentrations (Shilling et al., 2008). In the equilibrium gas/particle partitioning framework (Pankow, 1994; Odum et al., 1996; Donahue et al., 2006b), these relatively high values of p_{sat} imply that the fraction of BVOC reaction products that partitions into the condensed phase is low in environments with low organic aerosol loadings (0.1–1 μg m⁻³). Within this framework it is implicitly assumed that the aerosol forms a well-mixed liquid phase containing myriad mutually miscible organic compounds, and that dissolution of organic vapours in a pre-existing organic liquid will increase the equilibrium uptake of the reacted BVOC products (Seinfeld and Pankow, 2003; Kroll and Seinfeld, 2008). The overall uptake depends on the miscibility and activity coefficients of the semi-volatile compounds. Thus, if BSOA is miscible in pre-existing organic

aerosol from anthropogenic activity, it should in principle enhance the incorporation of BVOC oxidation products into the condensed phase.

Defining the properties of "anthropogenically derived organic aerosol" is difficult as it can be soot, primary organic aerosol from combustion (e.g. meat cooking or diesel 5 exhaust), or SOA from the oxidation of anthropogenic VOCs. Generally seen, soot is primarily composed of carbon in its elemental form (Seinfeld and Pandis, 1998), POA is composed of linear, cyclic and branched hydrocarbons with few oxygenated carbons and large carbon numbers (C₁₈-C₄₀) (Sakurai et al., 2003), and SOA is composed of highly functionalized molecules with relatively short carbon chains (typical molecular weights <500 Da, assuming a typical C:O ratio ~0.4, molecules have carbon numbers <C₁₅) (Baltensperger et al., 2005). Clearly, the partitioning of BVOCs in these different types of anthropogenic organic aerosol will depend on the composition. Song et al. (2007) and Asa-Awuku et al. (2009) found that model POA hydrocarbons do not form a miscible phase with monoterpene SOA, suggesting no anthropogenic enhancement effect. However, Asa-Awuku et al. (2009) did find the opposite for diesel exhaust particles. Further, to our knowledge, there are no studies testing the effect of incorporation of BVOC products in SOA from anthropogenic precursors or chemically aged POA. Since these compounds are more oxidized, and hence more similar to BVOC oxidation products, enhancement effects due to partitioning are plausible and should be investigated further.

Water may also contribute to the organic phase and generally increases partitioning into the condensed phase (Seinfeld et al., 2001). The presence of water also causes repartitioning due to preferential uptake of more polar compounds while simultaneously driving less polar compounds into the gas phase (Seinfeld and Pankow, 2003). Chamber studies suggest that the water uptake behaviour of SOA generated from biogenic and anthropogenic precursors is generally similar (Baltensperger et al., 2005; Varutbangkul et al., 2006; Prenni et al., 2007) and thus differences in organic aerosol water uptake are unlikely to result in major differences in partitioning between urban and rural areas. These studies, however, cannot distinguish between a single aqueous-organic

ACPD

10, 19515-19566, 2010

Anthropogenic influence on biogenic SOA

C. R. Hoyle et al.

Title Page

Abstract Introduction

Conclusions References

Tables Figures

I ◀ ▶I

Back

Full Screen / Esc

Printer-friendly Version

Interactive Discussion



Discussion Paper

Anthropogenic influence on biogenic SOA

ACPD

10, 19515-19566, 2010

C. R. Hoyle et al.

Title Page Introduction **Abstract** Conclusions References **Figures**

Full Screen / Esc

Back

Printer-friendly Version

Interactive Discussion



phase and a mixture containing an aqueous-organic and liquid pure organic phase. Therefore, the hygroscopicity measurements do not necessarily suggest that anthropogenic and biogenic organic aqueous solutions result in the same degree of repartitioning of polar and non-polar compounds. Furthermore, the role of inorganic water uptake, which exceeds that of most organic compounds (Petters and Kreidenweis, 2007), is unclear. Initial experiments by Prisle et al. (2010) suggest that partitioning enhancement due to inorganically bound water is modest for fresh α -pinene-derived SOA at atmospherically relevant mass concentrations, but more data are needed to establish the generality of this finding. In particular, the enhancement depends on the solubility of the organic compounds in water. There is a clear need for more data including systems that produce more oxidized compounds (e.g. SOA from isoprene), more water soluble compounds (e.g. aged SOA), and more high vapour pressure but water soluble compounds (e.g. glyoxal).

The preceding discussion highlights the importance of both aerosol mixing state and single particle phase state of the organic compounds. The presence of a well-mixed organic phase with little or no water present is likely in controlled chamber experiments, and is generally observed far from point sources (Murphy et al., 2006). The aerosol in urban areas and near sources, however, is more complex and typically externally mixed (Moffet et al., 2008), further complicating the interaction of reacted BVOC products and pre-existing aerosol.

Finally, reversible and irreversible condensed-phase accretion reactions (Barsanti and Pankow, 2004), may significantly increase condensed-phase products due to esterfication, oligomerization, hemiacetal formation, aldol addition, or Criegee intermediate adduct reactions (Kroll and Seinfeld, 2008), though at least in chamber experiments condensation of biogenic SOA remains reversible upon dilution after many hours (Grieshop et al., 2007). Thus, the composition of the condensed phase, in particular particle acidity, is likely important, and certainly differs when comparing urban to rural settings. For all of the reasons stated above, the pre-existing (organic) aerosol properties may affect the partitioning of BSOA in unanticipated ways, perhaps explaining

the correlation of modern carbon found in the condensed phase with concentrations of anthropogenic OA precursors.

2.2 The role of NO_x

Anthropogenic emissions of NO compete with HO_2 for peroxy radicals formed in the initial stages of VOC oxidation, leading to changes in functional groups and affecting subsequent fragmentation, oligomerization, and isomerization reactions. Since both carbon chain length and identity of the functional groups affect vapour pressures and solubility in the organic phase, aerosol yields depend on NO_x concentrations.

While the formation of SOA from biogenic VOCs in the presence of NO_x has been the subject of many chamber studies, the effect of NO_x on aerosol yields is complex. The yields depend on many factors including the VOC precursor, the concentration of NO_x , reaction time, and the primary oxidant. A widely used ratio in parameterising yield results, and in yield predictions in models, is the VOC/NO_x ratio (ppbC/ppb).

2.2.1 Nitrate-initiated SOA yields

SOA mass yields have been reported for the reaction of the nitrate radical (NO_3), a night-time product of NO_2+O_3 , with isoprene and several monoterpenes (Table 1). Partitioning theory suggests that SOA mass yields should vary with the total SOA mass concentration (Odum et al., 1996; Donahue et al., 2006a), so one must always be careful when comparing experimental datasets. However, direct comparisons for equivalent initial concentrations are certainly valid, and these measurements show a variability well beyond that predicted by partitioning theory alone. This suggests spurious dependences on other experimental conditions and indicates the need for further corroborating studies.

Despite the uncertainties, these large SOA yields from nitrate oxidation present a mechanism for a positive correlation between NO_x concentrations and SOA formation: regions of high NO_x and O_3 have an additional pathway for SOA formation available

ACPD

10, 19515-19566, 2010

Anthropogenic influence on biogenic SOA

C. R. Hoyle et al.

Title Page

Abstract Introduction

Conclusions References

Tables Figures

- 13 × 1

Back Close

Full Screen / Esc

Printer-friendly Version



via NO_3 -oxidation of VOCs, which will be most important under high- NO_x and low-light conditions, where photolabile NO_3 has the longest lifetime. In a global modelling study, Hoyle et al. (2007) found that up to 21% of the global average SOA burden may be due to oxidation of SOA precursors by NO_3 , during twilight conditions, or early in the night. This percentage increased to around 50–60% near the surface in industrialized regions, emphasizing the importance of anthropogenic emissions for this SOA formation pathway. During a recent measurement campaign in the north-eastern US, between 1% and 17% of night-time SOA was found to result from NO_3 initiated isoprene oxidation, (Brown et al., 2009). Surratt et al. (2008) find up to 30% of ambient aerosol at a Hungarian field site to consist of organosulfates, with a significant contribution from nitrooxy organosulphates related to NO_3 oxidation of BVOC. In Atlanta, Hennigan et al. (2009) find a peak in gas phase WSOC during the night, which they attribute to NO_3 oxidation of VOC, equalling the daytime peak, although they do not see a corresponding increase in particulate phase WSOC. More field studies, focussing on night-time

chemistry, are needed to quantify the contribution of NO₃ initiated VOC oxidation.

2.2.2 SOA yields in the presence of NO_x

SOA yields for isoprene and several monoterpenes and sesquiterpenes in the presence of NO_x have been measured in the laboratory. The yield dependence on NO_x is complicated when oxidation by ozone or hydroxyl radicals takes place in the presence of NO_x . The primary reason is thought to be that under high NO_x conditions, organo-peroxy radicals (RO_2) react with NO and NO_2 instead of with peroxy radicals (RO_2) or RO_2). A number of different critical values (RO_2) have been suggested (e.g. RO_2). Pandis et al., 1991, 8:1, Presto et al., 2005, 3–10:1, Lane et al., 2008) for the point of 50:50 branching between the two reaction paths. As the RO_2 ratio also depends on the RO_2 ratio, it is difficult to separate changes in yield due to changes in concentrations of OH and RO_3 from changes in product distribution due to the presence of RO_2 (Presto et al., 2005). However, the approach adopted by Lane et al. (2008) is to identify product yields for each fundamental pathway (i.e., ozonoly-

ACPD

10, 19515-19566, 2010

Anthropogenic influence on biogenic SOA

C. R. Hoyle et al.

Title Page

Abstract Introduction

Conclusions References

Tables

Figures

Back Close

Full Screen / Esc

Printer-friendly Version



Discussion Paper



sis dominated by RO₂+NO, HO₂+NO, OH reactions dominated by OH+NO, etc.) and then to assume that SOA yields can be calculated by a linear combination of the "pure" mass yields scaled by the strength of each reaction pathway. Clearly, anthropogenic processes that perturb these branching ratios from their background values will influence overall SOA formation.

Isoprene

The SOA yield of isoprene seems to depend strongly on the conditions used to oxidize isoprene. Kroll et al. (2006) indicated that the isoprene SOA yield increases from no injected NO_v (VOC:NO_v of more than 225:1) to a plateau between 100 and 300 ppb NO_x (VOC/NO_x of 2.25:1 to 0.75:1), and decreases at higher NO_x concentrations. Data from Dommen et al. (2006) show that SOA yields fall on two different plateaus within the investigated VOC/NO_v range: low yield for VOC/NO_v ratios from 25:1 to 10.5:1 and high yield for 10.5:1 to 7:1. Together these two sets of experiments (Fig. 1) show an optimal range of VOC:NO_x values between 10:1 and 1:1 for SOA yield from isoprene.

Monoterpenes and oxymonoterpenes

The formation of SOA in the presence of NO_v has been studied for several monoterpenes: α -pinene, β -pinene, limonene, 3-carene, myrcene, β -ocimene, sabinene, α terpinene, α -terpinolene (Pandis et al., 1991; Hoffmann et al., 1997; Griffin et al., 1999; Klinedinst and Currie 1999b; Presto et al., 2005; Lee et al., 2006; Zhang et al., 2006) The complexity of the dependence of NO_v concentration on monoterpene SOA yields was first noted by Pandis et al. (1991) who found that the SOA yield from the photooxidation of β -pinene increased with increasing VOC/NO, ratio and maximized at 8% for 10-20 ppbC:ppb NO_x. The SOA yield was found to decrease for VOC/NO_x ratios greater than 20. More recently, Presto et al. (2005) showed that SOA yields from ozonolysis of α -pinene are lower under high-NO_x (<15 ppbC:ppb NO_x) than low-NO_x conditions. The reduction of the SOA yields was attributed to the formation of **ACPD**

10, 19515–19566, 2010

Anthropogenic influence on biogenic SOA

C. R. Hoyle et al.

Introduction **Abstract** Conclusions References

Title Page

Tables Figures

higher volatility products under high NO_v, including evidence of nitrate-containing organic species.

The NO_v dependence becomes increasingly complex when the monoterpene consists of two double bonds with differing reactivity, as is the case for limonene. Zhang et 5 al. (2006) indicated that two competing effects contribute to the NO_x dependence of the SOA yield: reactive uptake by the aerosol and gas-phase oxidation. In the presence of ozone and at low NO_x, heterogeneous ozonolysis of the exo double bond generates condensed-phase secondary generation oxidation products. However, at high NO_v, gas-phase oxidation of the double bond becomes the dominant process for aerosol product generation.

The SOA mass yields have been measured for a few oxygenated biogenic compounds (Table 2). Again, since aerosol partitioning depends on the total concentration of organic matter, direct comparisons of mass yields are difficult. Nevertheless, this shows the high variability among monoterpenoid species and generally higher yields from sesquiterpenes.

Sesquiterpenes

Oxidation of the highly reactive sesquiterpenes in the presence of NO_v can also create significant SOA mass concentrations (Table 2). In the case of sesquiterpenes, higher NO_x concentrations are correlated with higher SOA yields, the opposite dependence from that observed in monoterpenes. This is presumably due to the lower volatility of sesquiterpene nitrates.

Clearly, the ratio of NO_v concentration to biogenic VOC concentration has a pronounced effect on the SOA yield, providing a further mechanism through which anthropogenic emissions modify the SOA production in the atmosphere. However, this dependence is complex and shows everything from a strong positive correlation between NO_v concentration and SOA to a strong negative correlation over the range of biogenic VOCs studied to date. This suggests the need for explicit treatment of subclasses of biogenic VOC in models, including NO_v dependence, rather than applying

ACPD

10, 19515-19566, 2010

Anthropogenic influence on biogenic SOA

C. R. Hoyle et al.

Title Page

Introduction **Abstract**

Conclusions References

Tables

Figures

Full Screen / Esc

Back

Printer-friendly Version

There is significant potential for anthropogenic effects on BSOA in relatively pristine environments.

The high insolation and abundant vegetation in Amazonia make this region a global hotspot for the emission of various biogenic volatile organic compounds (e.g. Rasmussen and Khalil, 1988; Keller et al., 2009). Previously it was thought that the vast emissions of VOC in the Amazon area would deplete the oxidative potential of the atmosphere (Lelieveld et al., 2002) and thus constrain the BSOA production. However, there have been strong indications that HO_x chemistry remains substantially more vigorous under low-NO_x, high-isoprene conditions than standard mechanisms predict (Thornton et al., 2002). This was confirmed by a more recent study by Lelieveld et al. (2008) showing that the oxidative potential in the pristine rainforest is maintained through the recycling of OH via organic peroxy radical reactions under low NO_x conditions. Most attempts to estimate Amazonian BSOA production (e.g. Penner et al., 2001; Kanakidou et al., 2005) with global models have considered only monoterpenes as precursors. More recent efforts (e.g. Heald et al., 2008) have included isoprene, which has been shown to be a significant SOA precursor (Claeys et al., 2004), but still omit some potentially significant precursors such as the highly reactive sesquiterpenes which have very high BSOA yields. Both observations and models conclude that over 80% of the aerosol mass in the Amazon forest is of biogenic origin (Artaxo et al., 1990; Artaxo and Hansson, 1995; Heald et al., 2008; Chen et al., 2009) either due to primary or secondary sources (Kanakidou et al., 2005). One has to keep in mind that unless we have an accurate knowledge of the emissions of primary aerosols, it will be difficult to assess the relative importance of the SOA.

The ongoing development of the Amazon is resulting in an enhanced anthropogenic influence on regional atmospheric composition. Changes in anthropogenic pollutants (particularly NO_x and SO₂) can alter the SOA formation potential (Kroll et al., 2005;

Discussion Paper

Discussion Paper

Discussion Paper

Discussion Paper

ACPD

10, 19515–19566, 2010

Anthropogenic influence on biogenic SOA

C. R. Hoyle et al.

Title Page Introduction **Abstract** Conclusions References **Figures** I₫

Back

Full Screen / Esc

Printer-friendly Version

Interactive Discussion



Ng et al., 2007) and the relative roles of different oxidation pathways. It is typically assumed that more SOA is formed from monoterpenes under low-NO_x conditions, such as prevail in the Amazon. However, this is not true for all compounds and conditions (see Sect. 2.2), therefore a change in the amount of NO_x due to anthropogenic emissions would lead to a change in the amount of SOA. The magnitude and the sign of this change depend on the predominant VOC species. The available mass of existing OA also plays a role, as described above.

It is, however, the number of SOA particles that exceed a certain size threshold determined by their chemical composition (or hygroscopicity), that determines the number of cloud droplets that are formed (Roberts et al., 2002). The latter is the necessary quantity to assess indirect effects of aerosols on clouds and precipitation (Lohmann and Feichter 2005). One of the potentially largest anthropogenic influences on the SOA in pristine environments would be an increase in the number of aerosol particles through a modification of new particle formation.

2.4 New particle formation and growth

A modelling study by Merikanto et al. (2009) showed that on a global average, about half of all Cloud Condensation Nuclei (CCN) originated from SOA. Yu and Luo (2009) claimed that secondary particles even dominate the number abundance in most parts of the troposphere (>80%). However, other studies suggest that the effect of new-particle formation on CCN numbers, even with artificially enhanced SOA formation, remains modest (Pierce et al., 2008). Both the initial formation of the new particles and their subsequent growth to CCN size play a crucial role in the global climate.

New particle formation events have been observed to occur in both the cleanest environments (e.g. Antarctica, Koponen et al., 2003) and the most polluted regions, (e.g. India and China Monkkonen et al., 2005; Wehner et al., 2005) of our planet, as reviewed in Kulmala et al. (2004) and Kulmala and Kerminen (2008). At coastal locations, biogenic iodine has been identified as a key component (Hoffmann et al., 2001; O'Dowd et al., 2002) influencing particle formation. In continental locations, sulphuric

ACPD

10, 19515–19566, 2010

Anthropogenic influence on biogenic SOA

C. R. Hoyle et al.

Title Page

Abstract

Conclusions References

Tables

Figures

I₫

►I

■
Back

Close

Full Screen / Esc

Printer-friendly Version



Discussion Paper

acid has been proposed as a plausible candidate for the initial particle formation (Weber et al., 1996; Kulmala et al., 2004; Kuang et al., 2008; Nieminen et al., 2009). On the other hand, chamber experiments (e.g. VanReken et al., 2006; Burkholder et al., 2007) and theoretical studies (Bonn et al., 2008, 2009; Boy et al., 2008) raise the possibility that organic vapours may be the key molecules for the nucleation mechanism.

Boy et al. (2003, 2008) showed that for the boreal forest in Central Finland and for an elevated forest in the Front Range of the Colorado Rocky Mountains, USA, sulphuric acid can only explain a small fraction (10–30%) of the observed particle growth. In boreal forest Kulmala et al. (2001) attributed the rest of the growth to condensable organics, which is in line with the aerosol mass spectrometer results by Allan et al. (2006) and indirect results by Tunved et al. (2006). There is, however, large variability in the relative roles of the organics and anthropogenic sulphuric acid. In more anthropogenically influenced areas, such as Pittsburgh, USA, the contribution of sulphuric acid was found to be up to 100% (Stolzenburg et al., 2005), depending on local conditions and air mass origin. The details of the participating compounds and their relative roles are still uncertain, but the oxidized organics are definitely involved in the growth of the freshly formed aerosol particles to climatically active sizes (Kulmala et al., 2001; Stolzenburg et al., 2005; Wehner et al., 2005; Smith et al., 2008). Thus, oxidized organics strongly contribute to the global indirect effect via cloud droplet activation.

The precursors for sulphuric acid are both anthropogenic (i.e. SO_2) and biogenic (i.e. DMS). Also the VOCs have sources in both categories, which oxidize in the atmosphere to form condensable organic vapours. Assuming that sulphuric acid (Sipila et al., 2010) and consequently sulphur dioxide is the limiting factor in new particle formation, the predicted global average decrease of SO_2 emissions by more than half assumed for the global model simulation in the next IPCC report would cause a dramatic decrease in SOA number concentrations, with an associated reduction in the negative radiative forcing via the indirect aerosol effect. By contrast, if regional SO_2 emissions would increase – particularly in countries with fast growing populations and less financial and technological emission reduction possibilities – relatively unpolluted regions such as

ACPD

10, 19515–19566, 2010

Anthropogenic influence on biogenic SOA

C. R. Hoyle et al.

Title Page

Abstract Introduction

Conclusions References

Tables Figures

4 →

Back Close
Full Screen / Esc

Printer-friendly Version

the Amazon could be subjected to higher sulphuric acid concentrations, which may

Rizzo et al. (2010), found no evidence for new-particle formation in a relatively pris-

tine area of the Amazon, and suggested that this could be due to the low levels of

SO₂ in this region. Another possibility could be that particle formation took place in the boundary layer or free troposphere and that the particles which reached the instru-

ments in the canopy had grown since nucleation.

lead to regionally elevated particle formation rates.

Any enhanced particle formation due to higher SO₂ levels may be greater in summer and in tropical regions where the oxidation of SO₂ via peroxides is more rapid (Goldstein et al., 2009) and where furthermore the VOC emissions, and subsequently the concentrations of condensable organic compounds are higher. A further complication arises from the interconnections of anthropogenic and biogenic emissions and compounds. The organic precursors also influence the oxidative potential of the atmosphere (Kiendler-Scharr et al., 2009) by acting as OH scavengers, and thus affect the oxidation of both anthropogenic and biogenic precursors, potentially inhibiting new particle formation.

To quantify the net effects of mutually intermingled SOA and anthropogenic precursors in atmospheric nucleation, and to predict their impacts on CN and CCN concentrations in the future climate requires a complete picture of the specific molecules taking part in the initial nucleation, including a knowledge of differences in new particle formation pathways between pristine and polluted environments. Such detailed information does not currently exist.

Methods for separating the contributions of different sources to organic aerosol

A sample of ambient organic aerosol will generally contain a fairly reduced POA fraction and a more oxidised SOA fraction. Zhang et al. (2005a) developed a method to use mass spectra to determine the mass concentrations of hydrocarbon-like organic

ACPD

10, 19515-19566, 2010

Anthropogenic influence on biogenic SOA

C. R. Hoyle et al.

Title Page Introduction **Abstract** Conclusions References **Tables Figures** Back

Full Screen / Esc

Printer-friendly Version



Discussion

Paper



aerosol (HOA) and oxygenated organic aerosol (OOA) in a sample. It has been shown that OOA corresponds with SOA (e.g. de Gouw et al., 2005; Zhang et al., 2005b). HOA is almost without exception less abundant than OOA, even in urban settings, and it appears to be relatively stable downwind of source regions (Zhang et al., 2007; DeCarlo 5 et al., 2010). A complication is biomass burning OA (BBOA), which can be relatively oxidized and water soluble (Graham et al., 2002; Mayol-Bracero et al., 2002; Baduel et al., 2010). However, Sullivan et al. (2004) suggested a substantial fraction of the water soluble organic carbon (WSOC) measured at an urban site during the day time in June may be related to SOA. In the work of Weber et al. (2007) WSOC was used as a measure of SOA. It was shown by Kondo et al. (2007) that OOA correlates strongly with the WSOC fraction of samples from Tokyo, supporting the idea that WSOC is related to SOA.

The vast majority of observed SOA can be linked to emissions from the following three source classes:

Fossil fuel combustion (FSOA) - emissions due to the use of fossil fuels. This category also includes emissions due to evaporation during fossil fuel extraction, processing and transportation. This source category is unequivocally anthropogenic, and it is what determinations of fossil carbon content seek to constrain.

Biomass and biofuel burning (BBOA and BBSOA) - partly anthropogenic and partly natural, emissions in this category are from forest fires, agricultural waste burning, domestic cooking and heating fires, meat cooking etc. Anthropogenic influence can be either direct (i.e., cooking or agricultural fires) or indirect (i.e., land use changes and/or forest management practices).

BVOCs – (BSOA) the non-combustion related emission of VOCs from plants. Here there are also anthropogenic modifications due to land use change that are associated with large impacts on regional scales and significant global effects. The latter currently **ACPD**

10, 19515–19566, 2010

Anthropogenic influence on biogenic SOA

C. R. Hoyle et al.

Title Page

Abstract Introduction

Conclusions References

Tables

Figures

Back

Full Screen / Esc

cannot be accurately quantified and will not be addressed here. We can in turn split the BVOC fraction into two sub fractions: natural BSOA and anthropogenically enhanced BSOA (eBSOA). eBSOA represents the SOA fraction from naturally emitted BVOC which may result from an interaction with anthropogenic emissions, as discussed above and in more detail below.

A major objective of this paper is to propose a methodology for separating OA into the fractions identified above. Furthermore, the essential challenge can be summarised as follows. OA levels are almost without fail higher in urban areas than in remote areas. This includes extremely high levels in megacities such as Mexico City (Salcedo et al., 2006; DeCarlo et al., 2008; Aiken et al., 2009; Hodzic et al., 2009) and Beijing (Sun et al., 2010). However, even in these settings OOA is the major OA fraction (Zhang et al., 2007; Jimenez et al., 2009). While source attribution and modelling studies point to a very large anthropogenic SOA source from mobile sources (i.e. transportation using fossil fuels), (e.g. Schauer et al., 2002; Docherty et al., 2008; Yin et al., 2010), ¹⁴C measurements suggest a substantial modern fraction. Understanding this is a great challenge.

We propose the following general methodology: beginning with an SOA sample containing a certain fraction from each of the above categories, a separation of the sources may be made as follows:

The apportionment of the fossil fuel combustion fraction of organic aerosol can be made via ¹⁴C analysis, as ¹⁴C is depleted in compounds of fossil origin due to radioactive decay.

The remaining fraction then contains OA from BVOCs and combustion of modern biogenic matter. Combustion processes result in the formation of elemental carbon (black carbon, or soot) aerosols ("EC", "BC" or soot), and a correlation between a time series of these and that of OA can be used to determine the fraction of OA which results from combustion (e.g. Gustafsson et al., 2009; Szidat et al., 2009). This requires knowledge of the average emission ratios for OC and EC from the various burning processes that need to be taken into account (e.g. domestic wood fires, Szidat et al.,

ACPD

10, 19515-19566, 2010

Anthropogenic influence on biogenic SOA

C. R. Hoyle et al.

Title Page

Abstract Introduction

Conclusions References

Tables Figures

I ◀ ▶I

■ Back Close

Printer-friendly Version

Full Screen / Esc

Interactive Discussion



Discussion

Paper

ACPD

10, 19515-19566, 2010

Anthropogenic influence on biogenic SOA

C. R. Hoyle et al.

Title Page

Abstract Introduction

Conclusions References

Tables Figures

▶I

Full Screen / Esc

Back

Printer-friendly Version

Interactive Discussion

© BY

2006). To extract the contemporary fraction of the combustion related OA, only the modern fraction of the EC aerosol must be considered.

The fraction of the sample which is not from combustion processes contains mostly OA formed from natural emissions of BVOC, however it may still be comprised of a natural fraction and an anthropogenically enhanced fraction. Qualitatively, these fractions may be separated by the comparison of measurements from an urban and nearby rural site (e.g. Szidat et al., 2009).

A quantitative separation may be achieved via measurements within the urban area, as well as up- and downstream of it. A tracer of anthropogenic emissions (CO levels which are elevated over the background values, for example) may be used to estimate the dilution of the urban plume (e.g. de Gouw et al., 2005; Weber et al., 2007). De Gouw et al. (2005) suggests that the removal of anthropogenic VOCs and production of ASOA in an air mass, as it travels from an urban source region, can be estimated by using three parameters, namely a relatively inert pollution tracer (e.g. acetylene or CO), hydrocarbon ratios, and the chemical kinetics of the reactions occurring in the air mass. If the production of ASOA, as the plume ages downstream of the urban area, is known, as well as BVOC and BSOA concentrations upstream of the urban area, an anthropogenic enhancement of BSOA can be calculated. The kinetics of BSOA formation from BVOC in chemically unperturbed conditions must also be known, and there are considerable uncertainties associated with the modelling of SOA production.

A further way to separate the two fractions is to use a model where a simulation with and without anthropogenic emissions can be performed. Of course, such a simulation must accurately represent the chemistry and thermodynamics of both biogenic and anthropogenic OA, as well as their interactions.

The sample fraction related to emissions via the combustion of modern biogenic material, for example from natural and non-natural forest fires, agricultural waste burning, cooking and heating can also be further broken down into a natural and an anthropogenic fraction. Almost all combustion of modern biogenic material in urban areas is anthropogenic, therefore an urban plume tracer correlation analysis can be carried out,

and all modern combustion related OA coming from the urban area can be categorised as anthropogenic, if no natural biomass burning events took place upwind of the urban area.

On the other hand, emissions of molecular markers as a function of OC emissions, (for example levoglucosan/OC or n-alkane/OC ratios) have been measured for different biomass types and for different burning situations such as residential, wild fire or agricultural burning (e.g. Fine et al., 2001, 2002; Hays et al., 2005; linuma et al., 2007; Mazzoleni et al., 2007). Shrivastava et al. (2007) suggest that large even-numbered alkanoic acids (hexacosanoic, octacosanoic, triacontanoic and dotriacontanoic acids) can be used to identify open burning as well as non-combustion emissions of low volatility organic compounds, where the use of levoglucosan as a tracer can separate the combustion and non-combustion fractions. There are some significant uncertainties in these methods, as the ratio of the molecular marker to OC is rather variable, even for the same combustion material and situation, and the ambient concentrations of the markers is highly variable due to the multitude of different sources with different emission profiles (e.g. Fine et al., 2001; Robinson et al., 2006; Mazzoleni et al., 2007).

Nevertheless, the use of such molecular markers makes it possible to estimate the fraction of the combustion-related modern OA that comes from different burning situations, allowing an approximate separation of clearly anthropogenic sources such as domestic wood burning for heating or cooking and agricultural waste burning. Obviously, in the case of forest fires, it is not generally possible to differentiate between natural and anthropogenic events based on molecular markers. Trajectory modelling from known fires, combined with an emissions estimate may be the only useful method in this case. The seasonality of burning events can also be used in longer time series to apportion observed OA to its source – emissions from fires for domestic heating peak in winter, and agricultural waste burning and other open fires also have a seasonal dependence.

The only suitable method that would account for the anthropogenic enhancement of OA from natural fires would be a modelling study, where anthropogenic emissions were

ACPD

10, 19515–19566, 2010

Anthropogenic influence on biogenic SOA

C. R. Hoyle et al.

Title Page

Abstract Introduction

Conclusions References

Tables

|d | F|

Figures

Back Close

Full Screen / Esc

Printer-friendly Version



turned on and off.

In the possibilities for source apportionment described above, emissions of modern, non-volatile organic compounds through non-combustion related anthropogenic activities have not been accounted for. This includes emissions such as the natural rubber content of tire dust, and paved road dust (Fine et al., 2001). However, these are comparatively small sources, and in relation to the other substantial uncertainties in the source separation they are unlikely to lead to significant errors.

Given the possibilities for source apportionment, we next consider whether there is any evidence from observational work for a substantial enhancement of natural SOA via interaction with anthropogenic emissions.

4 Observational and modelling data

4.1 Observations from rural and urban areas

An overview of several investigations of atmospheric compounds and components is presented in Fig. 2. Measurements of total VOCs in urban areas show low contemporary carbon percentages (0–40%), probably reflecting the contribution of long-lived VOCs from the combustion of fossil fuels. In these studies, a larger contribution of contemporary carbon to atmospheric oxidation products, such as carbonyl compounds, formic and acetic acids, was found during summer than during winter. Both carbonyl compounds and formic and acetic acids have relatively high percentages of contemporary carbon (carbonyls 39–84%, formic and acetic acids 55–100%) even in urban environments. As the main urban source of modern VOC stems from the use of biofuels such as wood, for heating, this greater abundance of contemporary carbon in the oxidation products in summer points to a very large influence of BVOC emissions from natural sources. Indeed, the separation of the OC values into wood-burning OC and biological OC in the work of Szidat et al. (2009), show that the higher levels of modern OC observed in Goteborg in summer than winter are natural in origin.

ACPD

10, 19515-19566, 2010

Anthropogenic influence on biogenic SOA

C. R. Hoyle et al.

Title Page

Abstract Introduction

Conclusions References

Tables Figures

I**∢** ▶I

Back Close

Full Screen / Esc

Printer-friendly Version



Discussion Paper

Back

Full Screen / Esc

Printer-friendly Version

Interactive Discussion



A number of studies have investigated the relative contribution of fossil and contemporary carbon in particulate matter (PM) and a few are included in Fig. 2. The range of contemporary carbon contribution is broader for the fine PM than for individual compounds or compound groups in Fig. 2, reflecting the diversity in chemical composition 5 and sources of carbon in PM. Observed fractions of contemporary carbon in fine PM range from 0.46 to 0.95 in summer (Szidat et al., 2004; Lewis and Stiles 2006; Bench et al., 2007; Gelencsér et al., 2007; Takahashi et al., 2007; Szidat et al., 2009).

Generally, measurements made in urban areas have lower percentages of contemporary carbon in fine PM compared to those made in rural and remote sites due to local emissions from fossil-fuel combustion (e.g. Schichtel et al., 2008; Glasius et al., 2010). However, in some areas meat cooking (Schauer and Cass 2000) and residential wood combustion (e.g. Gelencsér et al., 2007) may contribute to contemporary carbon during certain periods. As expected, modern sources of carbon dominate PM_{2.5} in rural areas with fractions of 0.75 to 0.95 for the US (Bench et al., 2007) and 0.63 to 0.76 for Europe (Gelencsér et al., 2007). However, high contributions of contemporary carbon to fine PM (0.46 to 0.90) are also observed in urban areas during summer. In several cities in Europe, Japan and the western U.S. about half of the carbon in fine PM is contemporary, while higher values are found in south-eastern US cities (Lewis et al., 2004; Szidat et al., 2004; Lewis and Stiles 2006; Bench et al., 2007; Takahashi et al., 2007; Szidat et al., 2009). Schichtel et al. (2008) examined measurements at paired rural and urban sites, and found urban contributions (above regional background levels) to contemporary carbon in PM_{2.5} of 0.23 μg C/m³ (or 11%) in north-west USA and 0.42 µg C/m³ (or 17%) in south-west USA during summer, when residential wood combustion is expected to be of minor significance.

However, this contribution was calculated by simply comparing the values at the two sites, and no allowance was made for wind direction. During periods when the wind was blowing from the urban to the rural site, the measured OA at the rural site would be greater than the background OA, and urban contribution calculated would be too low. On the other hand, slightly higher temperatures (and corresponding volatilisation of

ACPD

10, 19515-19566, 2010

Anthropogenic influence on biogenic SOA

C. R. Hoyle et al.

Title Page

Introduction **Abstract** Conclusions References **Figures**

particulate matter) in urban areas could lead to a very slight lowering of the calculated urban contribution. It is difficult to determine whether any of this urban contribution is the result of an urban enhancement of natural organic aerosol or not, since a quantitative source apportionment was not performed in this study.

In the work of Szidat et al. (2009), sources of contemporary and fossil carbon were investigated by combining individual ¹⁴C measurements of organic carbon, water-insoluble organic carbon, and elemental carbon with a bottom-up approach using levoglucosan as an organic tracer for biomass combustion. Comparing measurements from an urban area and a rural site, located 35 km away, they showed an enhancement (by a factor of 2–3) of non-combustion related modern OC in aerosols from the urban site. These measurements suggest an enhancement of biological SOA due to interaction with anthropogenic emissions. Unfortunately measurements were not made at the rural site in summer.

An urban tracer and SOA formation modelling analysis was carried out on the data collected during the New England Air Quality Study (NEAQS) 2002, leading to the conclusion that the dominant fraction of the organic carbon aerosol could be attributed to anthropogenic secondary aerosol formation (de Gouw et al., 2005). This conclusion was based on the findings that firstly, air masses which showed high toluene/benzene ratios (indicating that little processing had taken place) had no subsequent peak in the organic carbon aerosol concentration. Secondly, when sampling took place off of the coast of Maine, where monoterpene emissions are high, no increase in the OA was observed and OA concentrations correlated with those of isopropyl nitrate, an anthropogenic VOC. This latter observation is consistent with an anthropogenic control of SOA even in a region with very high biogenic emissions.

A similar analysis was applied to data collected by aeroplane and ship during NEAQS-ITCT (New England Air Quality Study – Intercontinental Transport and Chemical Transformation) 2004 (de Gouw et al., 2008). The aircraft tracked a plume originating in New York City, which contained biogenic and anthropogenic VOCs, for two days. The concentrations of CO and WSOC were well correlated throughout the obser-

ACPD

10, 19515-19566, 2010

Anthropogenic influence on biogenic SOA

C. R. Hoyle et al.

Title Page

Abstract Introduction

Conclusions References

Figures

I∢ ≯I

Back Close

Full Screen / Esc

Printer-friendly Version



vational period, indicating the urban air masses contained more WSOC than ambient air. $\Delta WSOC/\Delta CO$ ratios increased by a factor of two by the second day and were considerably higher than those for primary emissions of organic carbon, suggesting the contribution of primary organic matter was low. However, even when using published particulate yields for low NO $_{\rm x}$ conditions (Ng et al., 2007), the measured concentrations of the anthropogenic VOCs could only explain around 37% of the observed growth of the organic carbon aerosol, and the biogenic VOCs could explain less than 10%. The authors speculate that the yields derived from chamber measurements may be lower than those in the real atmosphere, that the observed SOA could have been formed by VOCs which were not measured, or that SOA formation from biogenic precursors is more efficient in urban plumes.

In another study Weber et al. (2007) used measurements of WSOC as an estimate of SOA mass. They found high correlations between WSOC and anthropogenic emissions, such as isopropyl nitrate and carbon monoxide, in urban plumes originating in both Atlanta and New York City, during NEAQS-ITCT 2004. This suggested a strong linkage between WSOC (or SOA) and anthropogenic emissions. Interestingly, the ratios of anthropogenic VOCs to WSOC were similar in Atlanta and New York City, even though biogenic VOC concentrations were 10 to 100 times higher in Atlanta. This indicates that the mechanisms for SOA formation in Atlanta and New York City were similar, regardless of the much higher concentrations of biogenic VOCs in Atlanta, and that the process was strongly linked to anthropogenic emissions. However, ¹⁴C analysis performed on WSOC extracted from filter samples collected during the same summer of 2004 in Atlanta showed that 70 to 80% of WSOC was biogenic in origin. This is consistent with biogenic VOCs being involved in most of the SOA formation.

The results from these studies suggest that it is possible that the incorporation of biogenic species into organic aerosol is more efficient in polluted air; however, they do not provide any quantitative evidence for this being the case.

In the studies above, CO was used as a tracer of anthropogenic emissions, however it has recently been shown that the majority of CO, at least during the summer **ACPD**

10, 19515-19566, 2010

Anthropogenic influence on biogenic SOA

C. R. Hoyle et al.

Title Page

Abstract Introduction

Conclusions References

Tables Figures

Back Close

Full Screen / Esc

Printer-friendly Version

Interactive Discussion



months, comes from oxidation of methane and BVOC, and from biomass burning, but not from fossil-fuel combustion (Miller et al., 2008). Although the CO concentrations used to trace the urban plumes, in the work discussed here, were calculated as an enhancement over the background levels, the uncertainty in the use of CO as a tracer increases as the difference between the CO values within and outside of the plume decreases. Further, production of CO within the plume, unless accounted for, will lead to an underestimation in the calculated plume dilution.

¹⁴C analysis would suggest that most of the SOA is modern, however these measurements seem to disagree with other experimental evidence. A possible explanation may be that most ¹⁴C measurements have been performed on bulk filters rather than on different fractions of the organic aerosol. Interestingly, the work of Weber et al. (2007) is one of the few studies to perform ¹⁴C analysis on only the WSOC (not the total organic carbon) and yet they observed similar results to studies (e.g., Lemire et al., 2002; Lewis et al., 2004; Lewis and Stiles, 2006) using ¹⁴C measurements from bulk filter samples. The possibility cannot be ruled out that biogenic VOCs which are not accounted for in the plume modelling studies provide at least some of the missing biogenic OA mass. Another factor which would lead to higher modern SOA fractions, while maintaining a correlation with anthropogenic tracers, is an anthropogenic enhancement of SOA formation from naturally emitted BVOC.

4.2 Large scale modelling of the anthropogenic contribution

All global modelling studies examining the change in SOA burden since pre-industrial times show an increase in BSOA due to anthropogenic emissions (Table 3).

Anthropogenic VOC were not included as SOA precursors in Chung and Seinfeld (2002), however, the percentage of the present day SOA burden resulting directly from anthropogenic VOC was approximately 6% and 8% in Tsigaridis et al. (2006) and Hoyle et al. (2009) respectively. Thus, in each of these studies, the majority of the SOA increase since pre-industrial times is due to an enhancement of SOA formation from biogenic precursors due to changes in SOA partitioning, oxidation patterns and de-

ACPD

10, 19515-19566, 2010

Anthropogenic influence on biogenic SOA

C. R. Hoyle et al.

Abstract Introduction

Title Page

Conclusions References

Tubico

►I

Figures

■
Back

Close

Full Screen / Esc

Printer-friendly Version

Interactive Discussion



position rates. The contributions of biogenic and anthropogenic sources in Liao and Seinfeld (2005) were not listed separately.

The global distribution of the change in SOA from Hoyle et al. (2009) is shown in Fig. 3. The total increase in SOA since the pre-industrial period was modelled by performing two experiments in which the only difference was in the anthropogenic emissions. The total change in SOA column burden is shown in panel A. The largest tropospheric column increases are found near industrialized areas or in areas with large amounts of biomass burning. SOA burdens decrease at high southern latitudes and over eastern Russia, due to changes in SOA partitioning, oxidation and deposition patterns and due to lower biomass-burning emissions in the present day inventory than in the pre-industrial inventory, respectively. Panel B shows the contribution to the total SOA increase from aromatic species predominantly emitted during fossil-fuel combustion, but also emitted during biomass burning. Maximum SOA burdens from these mostly anthropogenic SOA precursors are lower than 600 µg/m², even over industrialised areas. The vast majority of the modelled increase in SOA formation is due to anthropogenic enhancement of SOA formation from biogenic precursors, in this case mainly by the provision of additional low volatility POA, which shifts the partitioning of secondary organic species in the model towards the condensed phase. The annual global emissions of POA in Hoyle et al. (2009) increased from 10.3 Tg (C)/yr for the pre-industrial period to 30.4 Tg (C)/yr for the present day model run. Predictions of future changes in SOA burdens are generally consistent with this effect, for example Heald et al. (2008) predict a 10% increase in SOA from monoterpene sources with a 60% increase in anthropogenic POA emissions between the years 2000 and 2100, while Liao et al. (2006) predict a 31% increase in SOA from 2000 to 2100 as POA emissions more than double during this period.

In such models, the partitioning of SOA is based on the Pankow/Odum (Pankow, 1994; Odum et al., 1996) framework, and thus corresponds with chamber measurements of SOA partitioning. Models generally contain a single organic condensed phase, combining both SOA and hydrophilic POA. The applicability of this single phase

ACPD

10, 19515–19566, 2010

Anthropogenic influence on biogenic SOA

C. R. Hoyle et al.

Title Page

Abstract Introduction

Conclusions References

Tables Figures

I

I

I

Back Close

Printer-friendly Version

Full Screen / Esc

Interactive Discussion



Discussion

Paper

Interactive Discussion



for partitioning calculations is discussed in Sect. 2.1. Tsigaridis et al. (2006) found that accounting for the VOC/NO_x ratio on the production of SOA resulted in a 20% decrease in BSOA globally and a 20% increase in ASOA.

The effect of anthropogenic emissions on the formation of BSOA was investigated ₅ by Carlton et al. (2010), using the CMAQ regional model. They found that the SOA burden on the east coast of the USA was reduced, at the surface, by about 50% if all controllable non-natural emissions were shut off. The greatest reductions in BSOA were achieved by removing anthropogenic POA (-30%), NO_y (-20%) and reactive non methane carbon species (-10%). However, the modelling study was only carried out for the time period of 15 August-4 September, 2003, and therefore represents a time period where high concentrations of natural VOC are expected.

As the dominant sink of SOA precursor VOC is oxidation followed by deposition (Chung and Seinfeld, 2002), the distribution of oxidants plays a role in determining the SOA burden. If the concentration of atmospheric oxidants increases, the VOCs are oxidised closer to the surface and their source regions, resulting in faster removal, and a shorter SOA lifetime. When the total global burden of SOA increases, such processes can lead to a greater increase in SOA in the boundary layer than in the upper troposphere (Tsigaridis et al., 2006), or even to lower SOA burdens in the upper troposphere, and in remote regions (Chung and Seinfeld, 2002; Hoyle et al., 2009). The opposite effect is seen when emissions of VOC are so large that the oxidant concentrations are depleted. In these areas, the concentration of SOA is lower and the precursor VOC are transported further from their source (Heald et al., 2008). Global models therefore predict a change in the distribution and lifetime of SOA. An increase in the global burden of SOA of 36% by 2100 was predicted by Heald et al. (2008), using the A1B emissions from the IPCC Special Report on Emissions Scenario (SRES), primarily due to increases in biogenic and anthropogenic emissions. However, an experiment examining only the effects of land use change found a 14% decrease in global SOA. mainly due to cropland expansion. Other studies have predicted a 54% increase in SOA by 2100, using the A2 scenario (Liao et al., 2006) - (a 31% increase was found

ACPD

10, 19515–19566, 2010

Anthropogenic influence on biogenic SOA

C. R. Hoyle et al.

Title Page Introduction **Abstract** Conclusions References

Figures

Back

Printer-friendly Version

when only the anthropogenic emissions were changed to projected 2100 values), and a doubling of SOA (Tsigaridis and Kanakidou, 2007), due to changes in emissions, using the IS92a scenario.

5 Summary and conclusion

The biosphere is undoubtedly the major source of VOC in the atmosphere, however the research discussed here shows that the anthropogenic modification of this source is significant. Anthropogenic VOC and particulate emissions contribute directly to the total OA burden, both in, and downwind of urban areas. On the other hand, the enhancement, through anthropogenic emissions, of SOA formation from true biogenic precursors is currently a poorly characterised effect. We define this enhanced SOA fraction, eBSOA, as that fraction of SOA which is produced from modern (non-fossil), naturally emitted biogenic organic compounds, which would not be in the condensed phase in the absence of anthropogenic effects. Emissions from biofuel combustion, cooking, and human-initiated biomass burning do not contribute directly to eBSOA.

The importance of eBSOA lies in the fact that it must be considered an anthropogenic contribution to the aerosol burden, while it does not directly consist of species emitted via human activity.

We describe several mechanisms by which anthropogenic modification of the atmosphere may affect the formation of SOA from biogenic compounds, however, to date, these effects have been poorly quantified. In the equilibrium gas/particle partitioning framework, an increase in aerosol leads to a shift in partitioning from the gas to the condensed phase, therefore increased anthropogenic emissions of organic particulate matter or semi-volatile VOC may lead to a shift of biogenic carbon from the gas to the condensed phase. The magnitude of this effect depends on the miscibility of the condensed and gas phase species, a quantity that is extremely variable between different compounds, and not well described for atmospherically relevant mixtures. A further complication is the formation of different liquid phases within the same aerosol

ACPD

10, 19515–19566, 2010

Anthropogenic influence on biogenic SOA

C. R. Hoyle et al.

Printer-friendly Version

Full Screen / Esc

Interactive Discussion



droplet. Condensed phase reactions have been shown to reduce the volatility of organic species once they partition to the aerosol, and the efficiency of these reactions depends on the aerosol composition.

Anthropogenic emissions of NO_x can greatly affect yields of SOA, but again the total effect depends on the organic species involved. A comparison of the yields from different experiments is difficult due to the dependence of yield on the concentration of the organic species.

The formation of new particles in the atmosphere can occur both due to organic species or sulphuric acid. Gas phase organics certainly partition to the newly formed particles, being responsible for much of their growth (Kulmala et al., 2001; Bonn et al., 2008; Boy et al., 2008). Thus new particle formation may be an important SOA formation mechanism. Because of the role of sulphuric acid in new particle formation, changes in emissions of sulphur compounds may lead to changes in SOA concentrations.

A general approach for isolating the eBSOA contribution to the observed OA burden was outlined, taking advantage of various measurement techniques to apportion the carbon to sources, based on properties such as age and correlation with other tracers.

The evidence for substantial contributions of eBSOA to the OA burden in existing measurements was discussed.

Most large scale modelling studies show a clear contribution of eBSOA to the increase in SOA since pre-industrial times, for example only 8% and 13% of the SOA increase consisted of SOA formed from anthropogenic VOC in the studies of Tsigaridis et al. (2006) and Hoyle et al. (2007) respectively, the vast majority of the remainder being eBSOA. An eBSOA contribution of around 50% is estimated by Carlton et al. (2010) for the east coast of the USA in summer.

However, despite the multitude of mechanisms possible for eBSOA formation, the evidence from current observations is less clear. Modern carbon certainly accounts for large fractions of the urban OA burden, even in summer (Lewis et al., 2004; Bench et al., 2007), when anthropogenic emissions of modern carbon, for example through

ACPD

10, 19515–19566, 2010

Anthropogenic influence on biogenic SOA

C. R. Hoyle et al.

Title Page

Abstract Introduction

Conclusions References

Tables Figures

Back Close
Full Screen / Esc

Printer-friendly Version

Interactive Discussion



wood burning, should be relatively low. However, there may be other substantial urban sources of modern OA. More direct evidence is found in the comparison of measurements at closely located urban and rural sites, where for example the measurements of Szidat et al. (2009) would suggest the contribution of eBSOA to the observed OC mass concentration could be around 50–60%. Detailed modelling of OA in urban plumes (e.g. de Gouw et al., 2008) cannot account for the observed OA mass, and although there are several possible reasons for this, such as unknown biogenic OC species, eBSOA may help to explain some of the discrepancy.

More work is needed, both with respect to the theoretical understanding of mechanisms leading to eBSOA, and its detection in the atmosphere in order to better quantify the contribution of eBSOA to the OA burden.

The partitioning of biogenic semi-volatile organic species to atmospherically relevant aerosols needs to be better characterised. Such aerosols include, for example, SOA from mixtures of anthropogenic and/or biogenic precursors, POA from different sources, chemically aged POA, and soot. The effect of anthropogenic emissions on condensed phase reactions, and thus on the partitioning of biogenic species, also needs to be better quantified, including the effect of aerosol acidity.

The net effect of NO_x on yields of SOA from mixtures of biogenic precursors needs to be systematically assessed, not only for different VOC/NO_x ratios, but for different VOC concentrations, so that the yields are known for the range of conditions encountered in the atmosphere.

The mechanisms behind new particle formation in the atmosphere need to be better understood, in particular the relative roles of different species such as sulphuric acid or organic species, in polluted and non-polluted environments, and the dependence of particle formation rates on the concentrations of these compounds. The effect of changes in new particle formation on the burden and lifetime of SOA needs to be assessed.

More effort needs to be made to quantify, or at least constrain, the proportion of eBSOA in the observed atmospheric OA burden. As there is no specific marker for

ACPD

10, 19515-19566, 2010

Anthropogenic influence on biogenic SOA

C. R. Hoyle et al.

Title Page

Abstract Introduction

Conclusions References

Tables Figures

Back Close

Full Screen / Esc

Printer-friendly Version

Interactive Discussion



eBSOA, this task can only be achieved by the apportionment of the observed OA mass to its various sources. To this end, measurements upstream, within and downstream of urban areas are required, where the enhancement of the urban OA over the regional background can be determined, and where the contribution of anthropogenic VOC emissions can be removed based on the age of carbon and the correlation with markers of particular emissions such as wood burning.

References

- Adams, P. J., Seinfeld, J. H., Koch, D., Mickley, L., and Jacob, D.: General circulation model assessment of direct radiative forcing by the sulfate-nitrate-ammonium-water inorganic aerosol system, J. Geophys. Res.-Atmos., 106, 1097-1111, 2001.
- Aiken, A. C., Salcedo, D., Cubison, M. J., Huffman, J. A., DeCarlo, P. F., Ulbrich, I. M., Docherty, K. S., Sueper, D., Kimmel, J. R., Worsnop, D. R., Trimborn, A., Northway, M., Stone, E. A., Schauer, J. J., Volkamer, R. M., Fortner, E., de Foy, B., Wang, J., Laskin, A., Shutthanandan, V., Zheng, J., Zhang, R., Gaffney, J., Marley, N. A., Paredes-Miranda, G., Arnott, W. P., Molina, L. T., Sosa, G., and Jimenez, J. L.: Mexico City aerosol analysis during MILAGRO using high resolution aerosol mass spectrometry at the urban supersite (T0) - Part 1: Fine particle composition and organic source apportionment, Atmos. Chem. Phys., 9, 6633–6653, doi:10.5194/acp-9-6633-2009, 2009.
- Albrecht, B. A.: Aerosols, Cloud Microphysics, and Fractional Cloudiness, Science, 245, 1227-1230, 1989.
- Allan, J. D., Alfarra, M. R., Bower, K. N., Coe, H., Jayne, J. T., Worsnop, D. R., Aalto, P. P., Kulmala, M., Hyötyläinen, T., Cavalli, F., and Laaksonen, A.: Size and composition measurements of background aerosol and new particle growth in a Finnish forest during QUEST 2 using an Aerodyne Aerosol Mass Spectrometer, Atmos. Chem. Phys., 6, 315-327, doi:10.5194/acp-6-315-2006, 2006.
- An, W. J., Pathak, R. K., Lee, B. H., and Pandis, S. N.: Aerosol volatility measurement using an improved thermodenuder: Application to secondary organic aerosol, J Aerosol Sci, 38, 305-314, 2007.
- Andrews, E., Saxena, P., Musarra, S., Hildemann, L. M., Koutrakis, P., McMurry, P. H., Olmez, I., and White, W. H.: Concentration and composition of atmospheric aerosols from the 1995 19544

ACPD

10, 19515-19566, 2010

Anthropogenic influence on biogenic SOA

C. R. Hoyle et al.

Introduction

References

Figures

Close

Title Page Abstract Conclusions **Tables** Back Full Screen / Esc

Printer-friendly Version



- SEAVS experiment and a review of the closure between chemical and gravimetric measurements, J. Air Waste Manage. Assoc., 50, 648–664, 2000.
- Artaxo, P., Maenhaut, W., Storms, H., and Vangrieken, R.: Aerosol Characteristics and Sources for the Amazon Basin during the Wet Season, J. Geophys. Res.-Atmos., 95, 16971–16985, 1990.
- Artaxo, P. and Hansson, H. C.: Size Distribution of Biogenic Aerosol-Particles from the Amazon Basin, Atmos. Environ., 29, 393–402, 1995.
- Asa-Awuku, A., Miracolo, M. A., Kroll, J. H., Robinson, A. L., and Donahue, N. M.: Mixing and phase partitioning of primary and secondary organic aerosols, Geophys. Res. Lett., 36, L15827, doi:10.1029/2009gl039301, 2009.
- Baduel, C., Voisin, D., and Jaffrezo, J.-L.: Seasonal variations of concentrations and optical properties of water soluble HULIS collected in urban environments, Atmos. Chem. Phys., 10, 4085–4095, doi:10.5194/acp-10-4085-2010, 2010.
 - Baltensperger, U., Kalberer, M., Dommen, J., Paulsen, D., Alfarra, M. R., Coe, H., Fisseha, R., Gascho, A., Gysel, M., Nyeki, S., Sax, M., Steinbacher, M., Prevot, A. S. H., Sjoren, S., Weingartner, E., and Zenobi, R.: Secondary organic aerosols from anthropogenic and biogenic precursors, Faraday Discuss., 130, 265–278, 2005.
- Barsanti, K. C. and Pankow, J. F.: Thermodynamics of the formation of atmospheric organic particulate matter by accretion reactions Part 1: aldehydes and ketones. Atmos Environ., 38, 4371–4382, 2004.
- Bench, G., Fallon, S., Schichtel, B., Malm, W., and McDade, C.: Relative contributions of fossil and contemporary carbon sources to PM 2.5 aerosols at nine Interagency Monitoring for Protection of Visual Environments (IMPROVE) network sites, J. Geophys. Res.-Atmos., 112, D10205, doi:10.1029/2006jd007708, 2007.
- Bilde, M. and Pandis, S. N.: Evaporation rates and vapor pressures of individual aerosol species formed in the atmospheric oxidation of alpha- and beta-pinene, Environ. Sci. Technol., 35, 3344–3349, 2001.
 - Bonn, B., Kulmala, M., Riipinen, I., Sihto, S. L., and Ruuskanen, T. M.: How biogenic terpenes govern the correlation between sulfuric acid concentrations and new particle formation, J. Geophys. Res.-Atmos., 113, D12209, doi:10.1029/2007jd009327, 2008.
 - Bonn, B., Boy, M., Kulmala, M., Groth, A., Trawny, K., Borchert, S., and Jacobi, S.: A new parametrization for ambient particle formation over coniferous forests and its potential implications for the future, Atmos. Chem. Phys., 9, 8079–8090, doi:10.5194/acp-9-8079-2009,

ACPD

10, 19515–19566, 2010

Anthropogenic influence on biogenic SOA

C. R. Hoyle et al.

Back

Full Screen / Esc

Close

Printer-friendly Version

Interactive Discussion



5 Boy, M., Karl, T., Turnipseed, A., Mauldin, R. L., Kosciuch, E., Greenberg, J., Rathbone, J., Smith, J., Held, A., Barsanti, K., Wehner, B., Bauer, S., Wiedensohler, A., Bonn, B., Kulmala, M., and Guenther, A.: New particle formation in the Front Range of the Colorado Rocky Mountains, Atmos. Chem. Phys., 8, 1577-1590, doi:10.5194/acp-8-1577-2008, 2008.

Brown, S. S., deGouw, J. A., Warneke, C., Ryerson, T. B., Dubé, W. P., Atlas, E., Weber, R. J., Peltier, R. E., Neuman, J. A., Roberts, J. M., Swanson, A., Flocke, F., McKeen, S. A., Brioude, J., Sommariva, R., Trainer, M., Fehsenfeld, F. C., and Ravishankara, A. R.: Nocturnal isoprene oxidation over the Northeast United States in summer and its impact on reactive nitrogen partitioning and secondary organic aerosol, Atmos. Chem. Phys., 9, 3027-3042, doi:10.5194/acp-9-3027-2009, 2009.

Burkholder, J. B., Baynard, T., Ravishankara, A. R., and Lovejoy, E. R.: Particle nucleation following the O-3 and OH initiated oxidation of alpha-pinene and beta-pinene between 278 and 320 K, J. Geophys. Res.-Atmos., 112, D10216, doi:10.1029/2006jd007783, 2007.

Carlton, A. G., Pinder, R. W., Bhave, P. V., and Pouliot, G. A.: To What Extent Can Biogenic SOA be Controlled?, Environ. Sci. Technol., 44, 3376–3380, 2010.

Charlson, R. J., Schwartz, S. E., Hales, J. M., Cess, R. D., Coakley, J. A., Hansen, J. E., and Hofmann, D. J.: Climate Forcing by Anthropogenic Aerosols, Science, 255, 423–430, 1992.

Chen, Q., Farmer, D. K., Schneider, J., Zorn, S. R., Heald, C. L., Karl, T. G., Guenther, A., Allan, J. D., Robinson, N., Coe, H., Kimmel, J. R., Pauliquevis, T., Borrmann, S., Poschl, U., Andreae, M. O., Artaxo, P., Jimenez, J. L., and Martin, S. T.: Mass spectral characterization of submicron biogenic organic particles in the Amazon Basin, Geophys. Res. Lett., 36, L20806, doi:10.1029/2009gl039880, 2009.

Chow, J. C., Watson, J. G., Fujita, E. M., Lu, Z. Q., Lawson, D. R., and Ashbaugh, L. L.: Temporal and spatial variations of PM(2.5) and PM(10) aerosol in the Southern California air-quality study, Atmos. Environ., 28, 2061-2080, 1994.

Chuang, C. C., Penner, J. E., Taylor, K. E., Grossman, A. S., and Walton, J. J.: An assessment of the radiative effects of anthropogenic sulfate, J. Geophys. Res.-Atmos., 102, 3761–3778, 1997.

Chung, S. H. and Seinfeld, J. H.: Global distribution and climate forcing of carbonaceous

Discussion

Paper

Discussion Paper

Discussion Paper

Discussion Paper

ACPD

10, 19515–19566, 2010

Anthropogenic influence on biogenic SOA

C. R. Hoyle et al.

Title Page

Abstract Conclusions Back

Tables T◀

Introduction

References

Figures

Printer-friendly Version

Full Screen / Esc

Interactive Discussion



ACPD

10, 19515-19566, 2010

Anthropogenic influence on biogenic SOA

C. R. Hoyle et al.

- Title Page

 Abstract Introduction

 Conclusions References

 Tables Figures

 I ◆ ▶I

 Back Close
 - Full Screen / Esc

 Printer-friendly Version
 - Interactive Discussion
 - © BY

- aerosols, J. Geophys. Res.-Atmos., 107, 4407, doi:10.1029/2001jd001397, 2002.
- Claeys, M., Graham, B., Vas, G., Wang, W., Vermeylen, R., Pashynska, V., Cafmeyer, J., Guyon, P., Andreae, M. O., Artaxo, P., and Maenhaut, W.: Formation of secondary organic aerosols through photooxidation of isoprene, Science, 303, 1173–1176, 2004.
- Corrigan, C. E. and Novakov, T.: Cloud condensation nucleus activity of organic compounds: a laboratory study, Atmos. Environ., 33, 2661–2668, 1999.
 - de Gouw, J. A., Middlebrook, A. M., Warneke, C., Goldan, P. D., Kuster, W. C., Roberts, J. M., Fehsenfeld, F. C., Worsnop, D. R., Canagaratna, M. R., Pszenny, A. A. P., Keene, W. C., Marchewka, M., Bertman, S. B., and Bates, T. S.: Budget of organic carbon in a polluted atmosphere: Results from the New England Air Quality Study in 2002, J. Geophys. Res.-Atmos.. 110, D16305, doi:10.1029/2004id005623, 2005.
 - de Gouw, J. A., Brock, C. A., Atlas, E. L., Bates, T. S., Fehsenfeld, F. C., Goldan, P. D., Holloway, J. S., Kuster, W. C., Lerner, B. M., Matthew, B. M., Middlebrook, A. M., Onasch, T. B., Peltier, R. E., Quinn, P. K., Senff, C. J., Stohl, A., Sullivan, A. P., Trainer, M., Warneke, C., Weber, R. J., and Williams, E. J.: Sources of particulate matter in the northeastern United States in summer: 1. Direct emissions and secondary formation of organic matter in urban plumes, J. Geophys. Res.-Atmos., 113, D08301, doi:10.1029/2007jd009243, 2008.
 - DeCarlo, P. F., Dunlea, E. J., Kimmel, J. R., Aiken, A. C., Sueper, D., Crounse, J., Wennberg, P. O., Emmons, L., Shinozuka, Y., Clarke, A., Zhou, J., Tomlinson, J., Collins, D. R., Knapp, D., Weinheimer, A. J., Montzka, D. D., Campos, T., and Jimenez, J. L.: Fast airborne aerosol size and chemistry measurements above Mexico City and Central Mexico during the MILAGRO campaign, Atmos. Chem. Phys., 8, 4027–4048, doi:10.5194/acp-8-4027-2008, 2008.

- DeCarlo, P. F., Ulbrich, I. M., Crounse, J., de Foy, B., Dunlea, E. J., Aiken, A. C., Knapp, D., Weinheimer, A. J., Campos, T., Wennberg, P. O., and Jimenez, J. L.: Investigation of the sources and processing of organic aerosol over the Central Mexican Plateau from aircraft measurements during MILAGRO, Atmos. Chem. Phys., 10, 5257–5280, doi:10.5194/acp-10-5257-2010, 2010.
- Docherty, K. S., Stone, E. A., Ulbrich, I. M., DeCarlo, P. F., Snyder, D. C., Schauer, J. J., Peltier, R. E., Weber, R. J., Murphy, S. M., Seinfeld, J. H., Grover, B. D., Eatough, D. J., and Jimenez, J. L.: Apportionment of Primary and Secondary Organic Aerosols in Southern California during the 2005 Study of Organic Aerosols in Riverside (SOAR-1), Environ. Sci. Technol., 42, 7655–7662, 2008.
- Dommen, J., Metzger, A., Duplissy, J., Kalberer, M., Alfarra, M. R., Gascho, A., Weingart-

- **ACPD** 10, 19515–19566, 2010

Anthropogenic influence on biogenic SOA

C. R. Hoyle et al.

- Title Page Introduction Abstract Conclusions References **Tables Figures** I Back Close
- Discussion Paper Full Screen / Esc Printer-friendly Version Interactive Discussion

- ner, E., Prevot, A. S. H., Verheggen, B., and Baltensperger, U.: Laboratory observation of oligomers in the aerosol from isoprene/NOx photooxidation, Geophys. Res. Lett., 33, L13805, doi:10.1029/2006gl026523, 2006.
- Donahue, N. M., Robinson, A. L., Stanier, C. O., and Pandis, S. N.: Coupled partitioning, dilution, and chemical aging of semivolatile organics, Environ. Sci. Technol., 40, 2635-2643, 2006a.
- Donahue, N. M., Robinson, A. L., Stanier, C. O., and Pandis, S. N.: Coupled partitioning, dilution, and chemical aging of semivolatile organics, Environ. Sci. Technol., 40, 2635-2643. 2006b.
- Donahue, N. M., Robinson, A. L., and Pandis, S. N.: Atmospheric organic particulate matter: From smoke to secondary organic aerosol, Atmos. Environ., 43, 94–106, 2009.
 - Fine, P. M., Cass, G. R., and Simoneit, B. R. T.: Chemical characterization of fine particle emissions from fireplace combustion of woods grown in the northeastern United States, Environ, Sci. Technol., 35, 2665-2675, 2001.
- Fine, P. M., Cass, G. R., and Simoneit, B. R. T.: Chemical characterization of fine particle emissions from the fireplace combustion of woods grown in the southern United States, Environ. Sci. Technol., 36, 1442-1451, 2002.
 - Fuzzi, S., Andreae, M. O., Huebert, B. J., Kulmala, M., Bond, T. C., Boy, M., Doherty, S. J., Guenther, A., Kanakidou, M., Kawamura, K., Kerminen, V.-M., Lohmann, U., Russell, L. M., and Pöschl, U.: Critical assessment of the current state of scientific knowledge, terminology, and research needs concerning the role of organic aerosols in the atmosphere, climate, and global change, Atmos. Chem. Phys., 6, 2017–2038, doi:10.5194/acp-6-2017-2006, 2006.

- Gelencsér, A., May, B., Simpson, D., Sanchez-Ochoa, A., Kasper-Giebl, A., Puxbaum, H., Caseiro, A., Pio, C., and Legrand, M.: Source apportionment of PM2.5 organic aerosol over Europe: Primary/secondary, natural/anthropogenic, and fossil/biogenic origin, J. Geophys. Res.-Atmos., 112, D23s04, doi:10.1029/2006jd008094, 2007.
- Giebl, H., Berner, A., Reischl, G., Puxbaum, H., Kasper-Giebl, A., and Hitzenberger, R.: CCN activation of oxalic and malonic acid test aerosols with the University of Vienna cloud condensation nuclei counter, J. Aerosol Sci., 33, 1623–1634, 2002.
- 30 Glasius, M., Boel, C., Bruun, N., Easa, L. M., Hornung, P., Klausen, H. S., Klitgaard, K. C., Lindeskov, C., Moller, C. K., Nissen, H., Petersen, A. P. F., Kleefeld, S., Boaretto, E., Hansen, T. S., Heinemeier, J., and Lohse, C.: Relative contribution of biogenic and anthropogenic sources to formic and acetic acids in the atmospheric boundary layer, J. Geophys. Res.-

ACPD

10, 19515–19566, 2010

Anthropogenic influence on biogenic SOA

C. R. Hoyle et al.

- Title Page Introduction Abstract Conclusions References **Tables Figures** I₫
- Printer-friendly Version

Back

Interactive Discussion

Full Screen / Esc

Close

- Atmos., 106, 7415-7426, 2001. Glasius, M., la Cour, A., and Lohse, C.: Contemporary and fossil carbon in particulate matter – a study in five European cities, in preparation, 2010.
- Goldstein, A. H., Koven, C. D., Heald, C. L., and Fung, I. Y.: Biogenic carbon and anthropogenic pollutants combine to form a cooling haze over the southeastern United States, P. Natl. Acad. Sci. USA, 106(22), 8835-8840, 2009.
- Graham, B., Mayol-Bracero, O. L., Guyon, P., Roberts, G. C., Decesari, S., Facchini, M. C., Artaxo, P., Maenhaut, W., Koll, P., and Andreae, M. O.: Water-soluble organic compounds in biomass burning aerosols over Amazonia – 1. Characterization by NMR and GC-MS. J. Geophys. Res.-Atmos., 107, 8047, doi:10.1029/2001jd000336, 2002.
- Grieshop, A. P., Donahue, N. M., and Robinson, A. L.: Is the gas-particle partitioning in alpha-pinene secondary organic aerosol reversible?, Geophys. Res. Lett., 34, L14810, doi:10.1029/2007gl029987, 2007.
- Griffin, R. J., Cocker, D. R., Flagan, R. C., and Seinfeld, J. H.: Organic aerosol formation from the oxidation of biogenic hydrocarbons, J. Geophys. Res.-Atmos., 104, 3555–3567, 1999.
- Gustafsson, O., Krusa, M., Zencak, Z., Sheesley, R. J., Granat, L., Engstrom, E., Praveen, P. S., Rao, P. S. P., Leck, C., and Rodhe, H.: Brown Clouds over South Asia: Biomass or Fossil Fuel Combustion?, Science, 323, 495-498, 2009.
- Hansen, J. E. and Sato, M.: Trends of measured climate forcing agents, P. Natl. Acad. Sci. USA, 98, 14778-14783, 2001.
- Hays, M. D., Fine, P. M., Geron, C. D., Kleeman, M. J., and Gullett, B. K.: Open burning of agricultural biomass: Physical and chemical properties of particle-phase emissions, Atmos. Environ., 39, 6747-6764, 2005.
- Heald, C. L., Henze, D. K., Horowitz, L. W., Feddema, J., Lamarque, J. F., Guenther, A., Hess, P. G., Vitt, F., Seinfeld, J. H., Goldstein, A. H., and Fung, I.: Predicted change in global secondary organic aerosol concentrations in response to future climate, emissions, and land use change, J. Geophys. Res.-Atmos., 113, D05211, doi:10.1029/2007jd009092, 2008.
- Hennigan, C. J., Bergin, M. H., Russell, A. G., Nenes, A., and Weber, R. J.: Gas/particle partitioning of water-soluble organic aerosol in Atlanta, Atmos. Chem. Phys., 9, 3613-3628, doi:10.5194/acp-9-3613-2009, 2009.
- Hodzic, A., Jimenez, J. L., Madronich, S., Aiken, A. C., Bessagnet, B., Curci, G., Fast, J., Lamarque, J.-F., Onasch, T. B., Roux, G., Schauer, J. J., Stone, E. A., and Ulbrich, I. M.: Modeling organic aerosols during MILAGRO: importance of biogenic secondary organic aerosols,

Atmos. Chem. Phys., 9, 6949-6981, doi:10.5194/acp-9-6949-2009, 2009.

Hoffmann, T., Odum, J. R., Bowman, F., Collins, D., Klockow, D., Flagan, R. C., and Seinfeld, J. H.: Formation of organic aerosols from the oxidation of biogenic hydrocarbons, J. Atmos. Chem., 26, 189–222, 1997.

⁵ Hoffmann, T., O'Dowd, C.D., Seinfeld, J.H., 2001: Iodine oxide homogeneous nucleation: An explanation for coastal new particle production. Geophys. Res. Lett., 28, 1949-1952.

Hoyle, C. R., Berntsen, T., Myhre, G., and Isaksen, I. S. A.: Secondary organic aerosol in the global aerosol chemical transport model Oslo CTM2, Atmos. Chem. Phys., 7, 5675–5694, doi:10.5194/acp-7-5675-2007, 2007.

Hoyle, C. R., Myhre, G., Berntsen, T. K., and Isaksen, I. S. A.: Anthropogenic influence on SOA and the resulting radiative forcing, Atmos. Chem. Phys., 9, 2715–2728, doi:10.5194/acp-9-2715-2009, 2009.

Huffman, J. A., Docherty, K. S., Mohr, C., Cubison, M. J., Ulbrich, I. M., Ziemann, P. J., Onasch,
T. B., and Jimenez, J. L.: Chemically-Resolved Volatility Measurements of Organic Aerosol from Different Sources, Environ. Sci. Technol., 43, 5351–5357, 2009.

linuma, Y., Bruggemann, E., Gnauk, T., Muller, K., Andreae, M. O., Helas, G., Parmar, R., and Herrmann, H.: Source characterization of biomass burning particles: The combustion of selected European conifers, African hardwood, savanna grass, and German and Indonesian peat, J. Geophys. Res.-Atmos., 112, D08209, doi:10.1029/2006jd007120, 2007.

Jenk, T. M., Szidat, S., Schwikowski, M., Gäggeler, H. W., Brütsch, S., Wacker, L., Synal, H.-A., and Saurer, M.: Radiocarbon analysis in an Alpine ice core: record of anthropogenic and biogenic contributions to carbonaceous aerosols in the past (1650–1940), Atmos. Chem. Phys., 6, 5381–5390, doi:10.5194/acp-6-5381-2006, 2006.

Jimenez, J. L., Canagaratna, M. R., Donahue, N. M., Prevot, A. S. H., Zhang, Q., Kroll, J. H., DeCarlo, P. F., Allan, J. D., Coe, H., Ng, N. L., Aiken, A. C., Docherty, K. S., Ulbrich, I. M., Grieshop, A. P., Robinson, A. L., Duplissy, J., Smith, J. D., Wilson, K. R., Lanz, V. A., Hueglin, C., Sun, Y. L., Tian, J., Laaksonen, A., Raatikainen, T., Rautiainen, J., Vaattovaara, P., Ehn, M., Kulmala, M., Tomlinson, J. M., Collins, D. R., Cubison, M. J., Dunlea, E. J., Huffman, J. A., Onasch, T. B., Alfarra, M. R., Williams, P. I., Bower, K., Kondo, Y., Schneider, J., Drewnick, F., Borrmann, S., Weimer, S., Demerjian, K., Salcedo, D., Cottrell, L., Griffin, R., Takami, A., Miyoshi, T., Hatakeyama, S., Shimono, A., Sun, J. Y., Zhang, Y. M., Dzepina, K., Kimmel, J. R., Sueper, D., Jayne, J. T., Herndon, S. C., Trimborn, A. M., Williams, L. R., Wood, E. C., Middlebrook, A. M., Kolb, C. E., Baltensperger, U., and Worsnop, D. R.: Evolution of Organic

ACPD

10, 19515–19566, 2010

Anthropogenic influence on biogenic SOA

C. R. Hoyle et al.

Title Page

Abstract Introduction

Conclusions References

Figures

Tables

I

Back

•

Full Screen / Esc

Printer-friendly Version



Paper

Aerosols in the Atmosphere, Science, 326, 1525–1529, 2009.

Kanakidou, M., Seinfeld, J. H., Pandis, S. N., Barnes, I., Dentener, F. J., Facchini, M. C., Van Dingenen, R., Ervens, B., Nenes, A., Nielsen, C. J., Swietlicki, E., Putaud, J. P., Balkanski, Y., Fuzzi, S., Horth, J., Moortgat, G. K., Winterhalter, R., Myhre, C. E. L., Tsigaridis, K., Vignati, E., Stephanou, E. G., and Wilson, J.: Organic aerosol and global climate modelling: a review, Atmos. Chem. Phys., 5, 1053–1123, doi:10.5194/acp-5-1053-2005, 2005.

Keller, M., Bustamante, M., Gash, J., and Silva Dias, P. (eds.): Geophysical Monograph Series, Volume 186, 576 pp., hardbound, ISBN 978-0-87590-476-4, AGU Code GM1864764, 2009.

Kiendler-Scharr, A., Wildt, J., Dal Maso, M., Hohaus, T., Kleist, E., Mentel, T. F., Tillmann, R., Uerlings, R., Schurr, U., and Wahner, A.: New particle formation in forests inhibited by isoprene emissions, Nature, 461, 381–384, 2009.

Klinedinst, D. B. and Currie, L. A.: Direct quantification of PM2.5 fossil and biomass carbon within the northern front range air quality study's domain, Environ. Sci. Technol., 33, 4146–4154, 1999a.

Klinedinst, D. B. and Currie, L. A.: Direct quantification of PM2.5 fossil and biomass carbon within the Northern Front Range Air Quality Study's domain, Environ. Sci. Technol., 33, 4146–4154, 1999b.

Klouda, G. A. and Connolly, M. V.: Radiocarbon (C-14) Measurements to Quantify Sources of Atmospheric Carbon-Monoxide in Urban Air, Atmos. Environ., 29, 3309–3318, 1995.

Klouda, G. A., Lewis, C. W., Rasmussen, R. A., et al.: Radiocarbon measurements of atmospheric volatile organic compounds: Quantifying the biogenic contribution, Environ. Sci. Technol., 30, 1098–1105, 1996.

Klouda, G. A., Lewis, C. W., Stiles, D. C., Marolf, J. L., Ellenson, W. D., and Lonneman, W. A.: Biogenic contributions to atmospheric volatile organic compounds in Azusa, California, J. Geophys. Res.-Atmos., 107, 4072, doi:10.1029/2001jc000758, 2002.

Kondo, Y., Miyazaki, Y., Takegawa, N., Miyakawa, T., Weber, R. J., Jimenez, J. L., Zhang, Q., and Worsnop, D. R.: Oxygenated and water-soluble organic aerosols in Tokyo, J. Geophys. Res.-Atmos., 112, D01203, doi:10.1029/2006jd007056, 2007.

Koponen, I. K., Virkkula, A., Hillamo, R., Kerminen, V. M., and Kulmala, M.: Number size distributions and concentrations of the continental summer aerosols in Queen Maud Land, Antarctica, J. Geophys. Res.-Atmos., 108, 4587, doi:10.1029/2003jd003614, 2003.

Kroll, J. H., Ng, N. L., Murphy, S. M., Flagan, R. C., and Seinfeld, J. H.: Secondary organic aerosol formation from isoprene photooxidation under high-NOx conditions, Geophys. Res.

ACPD

10, 19515–19566, 2010

Anthropogenic influence on biogenic SOA

C. R. Hoyle et al.

Title Page

Abstract Introduction

Conclusions References

Tables Figures

I ◀ ▶I

Back

Full Screen / Esc

Close

Printer-friendly Version

Interactive Discussion



10, 19515–19566, 2010

Anthropogenic influence on biogenic SOA

C. R. Hoyle et al.

- Title Page Introduction Abstract Conclusions References **Tables Figures**
 - Back Close

T⋖

- Full Screen / Esc
- Printer-friendly Version
- Interactive Discussion

- Lett., 32, L18808, doi:10.1029/2005gl023637, 2005.
- Kroll, J. H., Ng, N. L., Murphy, S. M., Flagan, R. C., and Seinfeld, J. H.: Secondary organic aerosol formation from isoprene photooxidation, Environ. Sci. Technol., 40, 1869-1877, 2006.
- 5 Kroll, J. H. and Seinfeld, J. H.: Chemistry of secondary organic aerosol: Formation and evolution of low-volatility organics in the atmosphere, Atmos. Environ., 42, 3593-3624, 2008.
 - Kuang, C., McMurry, P. H., McCormick, A. V., and Eisele, F. L.: Dependence of nucleation rates on sulfuric acid vapor concentration in diverse atmospheric locations, J. Geophys. Res.-Atmos., 113, D10209, doi:10.1029/2007jd009253, 2008.
- Kulmala, M., Dal Maso, M., Makela, J. M., Pirjola, L., Vakeva, M., Aalto, P., Miikkulainen, P., Hameri, K., and O'Dowd, C. D.: On the formation, growth and composition of nucleation mode particles. Tellus B. 53, 479-490, 2001.
 - Kulmala, M., Vehkamaki, H., Petaja, T., Dal Maso, M., Lauri, A., Kerminen, V. M., Birmili, W., and McMurry, P. H.: Formation and growth rates of ultrafine atmospheric particles: a review of observations, J. Aerosol Sci., 35, 143-176, 2004.
 - Kulmala, M. and Kerminen, V. M.: On the formation and growth of atmospheric nanoparticles, Atmos. Res., 90, 132-150, 2008.
 - Lane, T. E., Donahue, N. M., and Pandis, S. N.: Effect of NOx on secondary organic aerosol concentrations, Environ. Sci. Technol., 42, 6022-6027, 2008.
- Larsen, B. R., Tudos, A., Slanina, J., Van der Borg, K., and Kotzias, D.: Quantification of airborne fossil and biomass carbonylic carbon by combined radiocarbon and liquid chromatography mass spectrometry, Atmos. Environ., 35, 5695-5707, 2001.
 - Lee, A., Goldstein, A. H., Kroll, J. H., Ng, N. L., Varutbangkul, V., Flagan, R. C., and Seinfeld, J. H.: Gas-phase products and secondary aerosol yields from the photooxidation of 16 different terpenes, J. Geophys. Res.-Atmos., 111, D17305, doi:10.1029/2006jd007050, 2006.
 - Lelieveld, J., Peters, W., Dentener, F. J., and Krol, M. C.: Stability of tropospheric hydroxyl chemistry, J. Geophys. Res.-Atmos., 107, 4715, doi:10.1029/2002jd002272, 2002.
 - Lelieveld, J., Butler, T. M., Crowley, J. N., Dillon, T. J., Fischer, H., Ganzeveld, L., Harder, H., Lawrence, M. G., Martinez, M., Taraborrelli, D., and Williams, J.: Atmospheric oxidation capacity sustained by a tropical forest, Nature, 452, 737-740, 2008.
 - Lemire, K. R., Allen, D. T., Klouda, G. A., and Lewis, C. W.: Fine particulate matter source attribution for Southeast Texas using C-14/C-13 ratios, J. Geophys. Res.-Atmos., 107, 4613, doi:10.1029/2002jd002339, 2002.

- Discuss
 - 10, 19515-19566, 2010

Anthropogenic influence on biogenic SOA

C. R. Hoyle et al.

- Title Page

 Abstract Introduction

 Conclusions References

 Tables Figures
- Back Close
 - Full Screen / Esc
 - Printer-friendly Version
 - Interactive Discussion
 - © BY

- Lewis, C. W., Klouda, G. A., and Ellenson, W. D.: Radiocarbon measurement of the biogenic contribution to summertime PM-2.5 ambient aerosol in Nashville, TN, Atmos. Environ., 38, 6053–6061, 2004.
- Lewis, C. W. and Stiles, D. C.: Radiocarbon content of PM2.5 ambient aerosol in Tampa, FL, Aerosol Sci. Technol., 40, 189–196, 2006.
- Liao, H. and Seinfeld, J. H.: Global impacts of gas-phase chemistry-aerosol interactions on direct radiative forcing by anthropogenic aerosols and ozone, J. Geophys. Res.-Atmos., 110, D18208, doi:10.1029/2005jd005907, 2005.
- Liao, H., Chen, W. T., and Seinfeld, J. H.: Role of climate change in global predictions of future tropospheric ozone and aerosols, J. Geophys. Res.-Atmos., 111, D12304, doi:10.1029/2005jd006852, 2006.
- Lohmann, U. and Feichter, J.: Global indirect aerosol effects: a review, Atmos. Chem. Phys., 5, 715–737, doi:10.5194/acp-5-715-2005, 2005.
- Malm, W. C., Sisler, J. F., Huffman, D., Eldred, R. A., and Cahill, T. A.: Spatial and seasonal trends in particle concentration and optical extinction in the United-States, J. Geophys. Res.-Atmos., 99, 1347–1370, 1994.
- Mayol-Bracero, O. L., Guyon, P., Graham, B., Roberts, G., Andreae, M. O., Decesari, S., Facchini, M. C., Fuzzi, S., and Artaxo, P.: Water-soluble organic compounds in biomass burning aerosols over Amazonia 2. Apportionment of the chemical composition and importance of the polyacidic fraction, J. Geophys. Res.-Atmos., 107, 8091, doi:10.1029/2001jd000522, 2002.

- Mazzoleni, L. R., Zielinska, B., and Moosmuller, H.: Emissions of levoglucosan, methoxy phenols, and organic acids from prescribed burns, laboratory combustion of wildland fuels, and residential wood combustion, Environ. Sci. Technol., 41, 2115–2122, 2007.
- Merikanto, J., Spracklen, D. V., Mann, G. W., Pickering, S. J., and Carslaw, K. S.: Impact of nucleation on global CCN, Atmos. Chem. Phys., 9, 8601–8616, doi:10.5194/acp-9-8601-2009, 2009.
 - Miller, S. M., Matross, D. M., Andrews, A. E., Millet, D. B., Longo, M., Gottlieb, E. W., Hirsch, A. I., Gerbig, C., Lin, J. C., Daube, B. C., Hudman, R. C., Dias, P. L. S., Chow, V. Y., and Wofsy, S. C.: Sources of carbon monoxide and formaldehyde in North America determined from high-resolution atmospheric data, Atmos. Chem. Phys., 8, 7673–7696, doi:10.5194/acp-8-7673-2008, 2008.
 - Moffet, R. C., Qin, X. Y., Rebotier, T., Furutani, H., and Prather, K. A.: Chemically segregated

- optical and microphysical properties of ambient aerosols measured in a single-particle mass

10, 19515–19566, 2010

Anthropogenic influence on biogenic SOA

ACPD

C. R. Hoyle et al.

- Title Page Introduction Abstract Conclusions References **Tables** 1⋖
- **Figures** Back Close Full Screen / Esc Printer-friendly Version Interactive Discussion

doi:10.5194/acp-5-57-2005, 2005. Murphy, D. M., Cziczo, D. J., Froyd, K. D., Hudson, P. K., Matthew, B. M., Middlebrook, A. M., Peltier, R. E., Sullivan, A., Thomson, D. S., and Weber, R. J.: Single-particle mass spectrometry of tropospheric aerosol particles, J. Geophys. Res., 111, D23S32, doi:10.1029/2006jd007340, 2006.

Mönkkönen, P., Koponen, I. K., Lehtinen, K. E. J., Hämeri, K., Uma, R., and Kulmala, M.: Measurements in a highly polluted Asian mega city: observations of aerosol number size

distribution, modal parameters and nucleation events, Atmos. Chem. Phys., 5, 57-66,

spectrometer, J. Geophys. Res., 113, D12213, doi:10.1029/2007jd009393, 2008.

- Ng, N. L., Kroll, J. H., Chan, A. W. H., Chhabra, P. S., Flagan, R. C., and Seinfeld, J. H.: Secondary organic aerosol formation from m-xylene, toluene, and benzene, Atmos. Chem. Phys., 7, 3909–3922, doi:10.5194/acp-7-3909-2007, 2007.
- Nieminen, T., Manninen, H. E., Sihto, S.-L., Yli-Juuti, T., III, R. L. M., Petäjä, T., Riipinen, I., Kerminen, V. M., and Kulmala, M.: Connection of sulfuric acid to atmospheric nucleation in Boreal forest, Environ. Sci. Technol., 43(13), 4715-4721, doi:10.1021/es803152j, 2009.
- O'Dowd, C. D., Jimenez, J. L., Bahreini, R., Flagan, R. C., Seinfeld, J. H., Hameri, K., Pirjola, L., Kulmala, M., Jennings, S. G., and Hoffmann, T.: Marine aerosol formation from biogenic iodine emissions, Nature, 417, 632-636, 2002.
- Odum, J. R., Hoffmann, T., Bowman, F., Collins, D., Flagan, R. C., and Seinfeld, J. H.: Gas/particle partitioning and secondary organic aerosol yields, Environ. Sci. Technol., 30, 2580-2585, 1996.
 - Ostro, B. and Chestnut, L.: Assessing the health benefits of reducing particulate matter air pollution in the United States. Environ. Res., 76, 94-106, 1998.
- Pandis, S. N., Paulson, S. E., Seinfeld, J. H., and Flagan, R. C.: Aerosol Formation in the Photooxidation of Isoprene and Beta-Pinene, Atmos. Environ. Part a, 25, 997–1008, 1991.
- Pankow, J. F.: An Absorption-Model of Gas-Particle Partitioning of Organic-Compounds in the Atmosphere, Atmos. Environ., 28, 185-188, 1994.
- Penner, J. E., Hegg, D., and Leaitch, R.: Unraveling the role of aerosols in climate change, Environ. Sci. Technol., 35, 332A-340A, 2001.
- Petters, M. D. and Kreidenweis, S. M.: A single parameter representation of hygroscopic growth and cloud condensation nucleus activity, Atmos. Chem. Phys., 7, 1961-1971, doi:10.5194/acp-7-1961-2007, 2007.

- ACPD
 - 10, 19515-19566, 2010

Anthropogenic influence on biogenic SOA

C. R. Hoyle et al.

- Title Page

 Abstract Introduction

 Conclusions References

 Tables Figures
- •

Close

I

Back

- Full Screen / Esc
- Printer-friendly Version
- Interactive Discussion
 - CC O

- Pierce, J. R., Engelhart, G. J., Hildebrandt, L., Weitkamp, E. A., Pathak, R. K., Donahue, N. M., Robinson, A. L., Adams, P. J., and Pandis, S. N.: Constraining particle evolution from wall losses, coagulation, and condensation-evaporation in smog-chamber experiments: Optimal estimation based on size distribution measurements, Aerosol Sci. Technol., 42, 1001–1015, 2008.
- Pradeep Kumar, P., Broekhuizen, K., and Abbatt, J. P. D.: Organic acids as cloud condensation nuclei: Laboratory studies of highly soluble and insoluble species, Atmos. Chem. Phys., 3, 509–520, doi:10.5194/acp-3-509-2003, 2003.
- Prenni, A. J., DeMott, P. J., Kreidenweis, S. M., Sherman, D. E., Russell, L. M., and Ming, Y.: The effects of low molecular weight dicarboxylic acids on cloud formation, J. Phys. Chem. A, 105, 11240–11248, 2001.
- Prenni, A. J., De Mott, P. J., and Kreidenweis, S. M.: Water uptake of internally mixed particles containing ammonium sulfate and dicarboxylic acids, Atmos. Environ., 37, 4243–4251, 2003.
- Prenni, A. J., Petters, M. D., DeMott, P. J., Kreidenweis, S. M., Ziemann, P. J., Matsunaga, A., and Lim, Y. B.: Cloud drop activation of secondary organic aerosol, J. Geophys. Res., 112, D10223, doi:10.1029/2006jd007963, 2007.
 - Presto, A. A., Hartz, K. E. H., and Donahue, N. M.: Secondary organic aerosol production from terpene ozonolysis. 2. Effect of NOx concentration, Environ. Sci. Technol., 39, 7046–7054, 2005.

- Prisle, N. L., Engelhart, G. J., Bilde, M., and Donahue, N. M.: Humidity influence on gas-particle phase partitioning of alpha-pinene + O-3 secondary organic aerosol, Geophys. Res. Lett., 37, L01802, doi:10.1029/2009gl041402, 2010.
- Rasmussen, R. A. and Khalil, M. A. K.: Isoprene over the Amazon Basin, J. Geophys. Res.-Atmos., 93, 1417–1421, 1988.
- Raymond, T. M. and Pandis, S. N.: Cloud activation of single-component organic aerosol particles, J. Geophys. Res.-Atmos., 107, 4787, doi:10.1029/2002jd002159, 2002.
- Rizzo, L. V., Artaxo, P., Karl, T., Guenther, A. B., and Greenberg, J.: Aerosol properties, incanopy gradients, turbulent fluxes and VOC concentrations at a pristine forest site in Amazonia, Atmos. Environ., 44, 503–511, 2010.
- Roberts, G. C., Artaxo, P., Zhou, J. C., Swietlicki, E., and Andreae, M. O.: Sensitivity of CCN spectra on chemical and physical properties of aerosol: A case study from the Amazon Basin, J. Geophys. Res.-Atmos., 107, 8070, doi:10.1029/2001jd000583, 2002.

Robinson, A. L., Subramanian, R., Donahue, N. M., Bernardo-Bricker, A., and Rogge, W. F.: Source apportionment of molecular markers and organic aerosol. 2. Biomass smoke, Envi-

emissions and photochemical aging, Science, 315, 1259–1262, 2007.

Sakurai, H., Tobias, H. J., Park, K., Zarling, D., Docherty, K. S., Kittelson, D. B., McMurry, P. H.,

and Ziemann, P. J.: On-line measurements of diesel nanoparticle composition and volatility,

Atmos. Environ., 37, 1199-1210, 2003.

Climate Change (2nd Edition), John Wiley & Sons, 1998.

ron. Sci. Technol., 40, 7811-7819, 2006.

A. P., Lane, T. E., Pierce, J. R., and Pandis, S. N.: Rethinking organic aerosols: Semivolatile

Robinson, A. L., Donahue, N. M., Shrivastava, M. K., Weitkamp, E. A., Sage, A. M., Grieshop,

10, 19515–19566, 2010

ACPD

Anthropogenic influence on biogenic SOA

C. R. Hoyle et al.

Title Page Introduction

Tables Figures

References



Full Screen / Esc



Interactive Discussion

Discussion Paper

Abstract Conclusions







Salcedo, D., Onasch, T. B., Dzepina, K., Canagaratna, M. R., Zhang, Q., Huffman, J. A., De-Carlo, P. F., Jayne, J. T., Mortimer, P., Worsnop, D. R., Kolb, C. E., Johnson, K. S., Zuberi, B., Marr, L. C., Volkamer, R., Molina, L. T., Molina, M. J., Cardenas, B., Bernabé, R. M., Márquez, C., Gaffney, J. S., Marley, N. A., Laskin, A., Shutthanandan, V., Xie, Y., Brune, W., Lesher, R., Shirley, T., and Jimenez, J. L.: Characterization of ambient aerosols in Mexico City during the MCMA-2003 campaign with Aerosol Mass Spectrometry: results from the

CENICA Supersite, Atmos. Chem. Phys., 6, 925-946, doi:10.5194/acp-6-925-2006, 2006. Schauer, J. J. and Cass, G. R.: Source apportionment of wintertime gas-phase and particlephase air pollutants using organic compounds as tracers, Environ. Sci. Technol., 34, 1821-

1832, 2000. Schauer, J. J., Fraser, M. P., Cass, G. R., and Simoneit, B. R. T.: Source reconciliation of

atmospheric gas-phase and particle-phase pollutants during a severe photochemical smog episode, Environ. Sci. Technol., 36, 3806-3814, 2002.

Schichtel, B. A., Malm, W. C., Bench, G., Fallon, S., McDade, C. E., Chow, J. C., and Watson, J. G.: Fossil and contemporary fine particulate carbon fractions at 12 rural and urban sites

in the United States, J. Geophys. Res.-Atmos., 113, D02311, doi:10.1029/2007jd008605, 2008. Schulz, M., Textor, C., Kinne, S., Balkanski, Y., Bauer, S., Berntsen, T., Berglen, T., Boucher, O.,

Dentener, F., Guibert, S., Isaksen, I. S. A., Iversen, T., Koch, D., Kirkevåg, A., Liu, X., Montanaro, V., Myhre, G., Penner, J. E., Pitari, G., Reddy, S., Seland, Ø., Stier, P., and Takemura,

T.: Radiative forcing by aerosols as derived from the AeroCom present-day and pre-industrial

simulations, Atmos. Chem. Phys., 6, 5225-5246, doi:10.5194/acp-6-5225-2006, 2006. Seinfeld, J. H. and Pandis, S. N.: Atmospheric Chemistry and Physics - From Air Pollution to

Discussion

Paper

Back

- Seinfeld, J. H., Erdakos, G. B., Asher, W. E., and Pankow, J. F.: Modeling the formation of secondary organic aerosol (SOA). 2. The predicted effects of relative humidity on aerosol formation in the alpha-pinene-, beta-pinene-, sabinene-, Delta(3)-Carene-, and cyclohexeneozone systems, Environ. Sci. Technol., 35, 1806-1817, 2001.
- 5 Seinfeld, J. H. and Pankow, J. F.: Organic atmospheric particulate material. Ann. Rev. Phys. Chem., 54, 121-140, 2003.
 - Shilling, J. E., Chen, Q., King, S. M., Rosenoern, T., Kroll, J. H., Worsnop, D. R., McKinney, K. A., and Martin, S. T.: Particle mass yield in secondary organic aerosol formed by the dark ozonolysis of a-pinene, Atmos. Chem. Phys., 8, 2073-2088, doi:10.5194/acp-8-2073-2008, 2008.
 - Shrivastava, M. K., Subramanian, R., Rogge, W. F., and Robinson, A. L.: Sources of organic aerosol: Positive matrix factorization of molecular marker data and comparison of results from different source apportionment models, Atmos, Environ., 41, 9353-9369, 2007.
 - Sipila, M., Berndt, T., Petaja, T., Brus, D., Vanhanen, J., Stratmann, F., Patokoski, J., Mauldin, R. L., Hyvarinen, A. P., Lihavainen, H., and Kulmala, M.: The Role of Sulfuric Acid in Atmospheric Nucleation, Science, 327, 1243-1246, 2010.
 - Smith, J. N., Dunn, M. J., VanReken, T. M., Iida, K., Stolzenburg, M. R., McMurry, P. H., and Huey, L. G.: Chemical composition of atmospheric nanoparticles formed from nucleation in Tecamac, Mexico: Evidence for an important role for organic species in nanoparticle growth, Geophys. Res. Lett., 35, L04808, doi:10.1029/2007gl032523, 2008.
 - Song, C., Zaveri, R. A., Alexander, M. L., Thornton, J. A., Madronich, S., Ortega, J. V., Zelenyuk, A., Yu, X. Y., Laskin, A., and Maughan, D. A.: Effect of hydrophobic primary organic aerosols on secondary organic aerosol formation from ozonolysis of alpha-pinene, Geophys. Res. Lett., 34, L20803, doi:10.1029/2007gl030720, 2007.
- Stolzenburg, M. R., McMurry, P. H., Sakurai, H., Smith, J. N., Mauldin, R. L., Eisele, F. L., and Clement, C. F.: Growth rates of freshly nucleated atmospheric particles in Atlanta, J. Geophys. Res.-Atmos., 110, D22s05, doi:10.1029/2005jd005935, 2005.
 - Sullivan, A. P., Weber, R. J., Clements, A. L., Turner, J. R., Bae, M. S., and Schauer, J. J.: A method for on-line measurement of water-soluble organic carbon in ambient aerosol particles: Results from an urban site, Geophys. Res. Lett., 31, L13105, doi:10.1029/2004gl019681, 2004.
- Sun, J. Y., Zhang, Q., Canagaratna, M. R., Zhang, Y. M., Ng, N. L., Sun, Y. L., Jayne, J. T., Zhang, X. C., Zhang, X. Y., and Worsnop, D. R.: Highly time- and size-resolved characteriza-

ACPD

10, 19515–19566, 2010

Anthropogenic influence on biogenic SOA

C. R. Hoyle et al.

Title Page Introduction Abstract Conclusions References **Tables Figures** T⋖

Full Screen / Esc

10, 19515-19566, 2010

Anthropogenic influence on biogenic SOA

C. R. Hoyle et al.

Title Page

Abstract Introduction

Conclusions References

Tables Figures

I ◀ ▶I

Back

Printer-friendly Version

Full Screen / Esc

Close

- Interactive Discussion
 - © BY

- tion of submicron aerosol particles in Beijing using an Aerodyne Aerosol Mass Spectrometer, Atmos. Environ., 44, 131–140, 2010.
- Surratt, J. D., Gomez-Gonzalez, Y., Chan, A. W. H., Vermeylen, R., Shahgholi, M., Kleindienst, T. E., Edney, E. O., Offenberg, J. H., Lewandowski, M., Jaoui, M., Maenhaut, W., Claeys, M., Flagan, R. C., and Seinfeld, J. H.: Organosulfate formation in biogenic secondary organic aerosol, J. Phys. Chem. A, 112, 8345–8378, 2008.
- Szidat, S., Jenk, T. M., Gaggeler, H. W., Synal, H. A., Fisseha, R., Baltensperger, U., Kalberer, M., Samburova, V., Reimann, S., Kasper-Giebl, A., and Hajdas, I.: Radiocarbon (C-14)-deduced biogenic and anthropogenic contributions to organic carbon (OC) of urban aerosols from Zurich, Switzerland, Atmos. Environ., 38, 4035–4044, 2004.
- Szidat, S., Jenk, T. M., Synal, H. A., Kalberer, M., Wacker, L., Hajdas, I., Kasper-Giebl, A., and Baltensperger, U.: Contributions of fossil fuel, biomass-burning, and biogenic emissions to carbonaceous aerosols in Zurich as traced by C-14, J. Geophys. Res.-Atmos., 111, D07206, doi:10.1029/2005jd006590, 2006.
- Szidat, S., Ruff, M., Perron, N., Wacker, L., Synal, H.-A., Hallquist, M., Shannigrahi, A. S., Yttri, K. E., Dye, C., and Simpson, D.: Fossil and non-fossil sources of organic carbon (OC) and elemental carbon (EC) in Gteborg, Sweden, Atmos. Chem. Phys., 9, 1521–1535, doi:10.5194/acp-9-1521-2009, 2009.
 - Takahashi, K., Hirabayashi, M., Tanabe, K., Shibata, Y., Nishikawa, M., and Sakamoto, K.: Radiocarbon content in urban atmospheric aerosols, Water Air Soil Pollut., 185, 305–310, 2007.

- Tanner, R. L. and Parkhurst, W.: Chemical Composition of Fine Particles in the Tennessee Valley Region, J. Air Waste Manage. Assoc., 50, 1299–1307, 2000.
- Thornton, J. A., Wooldridge, P. J., Cohen, R. C., Martinez, M., Harder, H., Brune, W. H., Williams, E. J., Roberts, J. M., Fehsenfeld, F. C., Hall, S. ., Shetter, R. E., Wert, B. P., and Fried, A.: Ozone production rates as a function of NOx abundances and HOx production rates in the Nashville urban plume, J. Geophys. Res.-Atmos., 107, 4146, doi:10.1029/2001jd000932, 2002.
- Tsigaridis, K. and Kanakidou, M.: Global modelling of secondary organic aerosol in the troposphere: a sensitivity analysis, Atmos. Chem. Phys., 3, 1849–1869, doi:10.5194/acp-3-1849-2003, 2003.
- Tsigaridis, K., Krol, M., Dentener, F. J., Balkanski, Y., Lathière, J., Metzger, S., Hauglustaine, D. A., and Kanakidou, M.: Change in global aerosol composition since preindustrial times,

I

Atmos. Chem. Phys., 6, 5143-5162, doi:10.5194/acp-6-5143-2006, 2006.

Tsigaridis, K. and Kanakidou, M.: Secondary organic aerosol importance in the future atmosphere, Atmos. Environ., 41, 4682-4692, 2007.

Tunved, P., Hansson, H. C., Kerminen, V. M., Strom, J., Dal Maso, M., Lihavainen, H., Viisanen, Y., Aalto, P. P., Komppula, M., and Kulmala, M.: High natural aerosol loading over boreal forests, Science, 312, 261-263, 2006.

Twomey, S.: Pollution and Planetary Albedo, Atmos. Environ., 8, 1251–1256, 1974.

Twomey, S. A., Piepgrass, M., and Wolfe, T. L.: An Assessment of the Impact of Pollution on Global Cloud Albedo, Tellus B, 36, 356-366, 1984.

VanReken, T. M., Greenberg, J. P., Harley, P. C., Guenther, A. B., and Smith, J. N.: Direct measurement of particle formation and growth from the oxidation of biogenic emissions, Atmos. Chem. Phys., 6, 4403-4413, doi:10.5194/acp-6-4403-2006, 2006.

Varutbangkul, V., Brechtel, F. J., Bahreini, R., Ng, N. L., Keywood, M. D., Kroll, J. H., Flagan, R. C., Seinfeld, J. H., Lee, A., and Goldstein, A. H.: Hygroscopicity of secondary organic aerosols formed by oxidation of cycloalkenes, monoterpenes, sesquiterpenes, and related compounds, Atmos. Chem. Phys., 6, 2367-2388, doi:10.5194/acp-6-2367-2006, 2006.

Weber, R. J., Marti, J. J., McMurry, P. H., Eisele, F. L., Tanner, D. J., and Jefferson, A.: Measured atmospheric new particle formation rates: Implications for nucleation mechanisms, Chemical Engineering Communications, 151, 53–64, 1996.

Weber, R. J., Sullivan, A. P., Peltier, R. E., Russell, A., Yan, B., Zheng, M., de Gouw, J., Warneke, C., Brock, C., Holloway, J. S., Atlas, E. L., and Edgerton, E.: A study of secondary organic aerosol formation in the anthropogenic-influenced southeastern United States, J. Geophys. Res.-Atmos., 112, D13302, doi:10.1029/2007jd008408, 2007.

Wehner, B., Petaja, T., Boy, M., Engler, C., Birmili, W., Tuch, T., Wiedensohler, A., and Kulmala, M.: The contribution of sulfuric acid and non-volatile compounds on the growth of freshly formed atmospheric aerosols, Geophys. Res. Lett., 32, L17810, doi:10.1029/2005ql023827, 2005.

Yin, J. X., Harrison, R. M., Chen, Q., Rutter, A., and Schauer, J. J.: Source apportionment of fine particles at urban background and rural sites in the UK atmosphere, Atmos. Environ., 44. 841–851. 2010.

Yu, F., Luo, G., 2009: Simulation of particle size distribution with a global aerosol model: contribution of nucleation to aerosol and CCN number concentration. Atmos. Chem. Phys., 9, 7691-7710.

ACPD

10, 19515–19566, 2010

Anthropogenic influence on biogenic SOA

C. R. Hoyle et al.

Title Page Introduction Abstract Conclusions References **Tables Figures**

Back Close

Full Screen / Esc

Interactive Discussion

Discussion Paper

Zhang, J. Y., Hartz, K. E. H., Pandis, S. N., and Donahue, N. M.: Secondary organic aerosol formation from limonene ozonolysis: Homogeneous and heterogeneous influences as a function of NOx, J. Phys. Chem. A, 110, 11053–11063, 2006.

Zhang, Q., Alfarra, M. R., Worsnop, D. R., Allan, J. D., Coe, H., Canagaratna, M. R., and Jimenez, J. L.: Deconvolution and quantification of hydrocarbon-like and oxygenated organic aerosols based on aerosol mass spectrometry, Environ. Sci. Technol., 39, 4938–4952, 2005a.

Zhang, Q., Worsnop, D. R., Canagaratna, M. R., and Jimenez, J. L.: Hydrocarbon-like and oxygenated organic aerosols in Pittsburgh: insights into sources and processes of organic aerosols, Atmos. Chem. Phys., 5, 3289–3311, doi:10.5194/acp-5-3289-2005, 2005.

Zhang, Q., Jimenez, J. L., Canagaratna, M. R., Allan, J. D., Coe, H., Ulbrich, I., Alfarra, M. R., Takami, A., Middlebrook, A. M., Sun, Y. L., Dzepina, K., Dunlea, E., Docherty, K., De-Carlo, P. F., Salcedo, D., Onasch, T., Jayne, J. T., Miyoshi, T., Shimono, A., Hatakeyama, S., Takegawa, N., Kondo, Y., Schneider, J., Drewnick, F., Borrmann, S., Weimer, S., Demerjian, K., Williams, P., Bower, K., Bahreini, R., Cottrell, L., Griffin, R. J., Rautiainen, J., Sun, J. Y., Zhang, Y. M., and Worsnop, D. R.: Ubiquity and dominance of oxygenated species in organic aerosols in anthropogenically-influenced Northern Hemisphere midlatitudes, Geophys. Res. Lett., 34, L13801, doi:10.1029/2007gl029979, 2007.

15

ACPD

10, 19515–19566, 2010

Anthropogenic influence on biogenic SOA

C. R. Hoyle et al.

Title Page

Abstract Introduction

Conclusions References

Tables Figures

I

I

Back Close

Full Screen / Esc

Printer-friendly Version



Table 1. SOA yields for NO₃-initiated experiments.

VOC	Yield	Notes		
18–120 ppb isoprene	4–24% ¹	Higher yields observed when oxidant was introduced slowly		
11 ppb isoprene	2% ²	Second generation products contribute to the yield more than first generation products		
50–500 ppb α -pinene	4–16% ³	Higher yields at lower RH and the use of organic seed aerosol		
18–580 ppb $lpha$ -pinene	0–16% ²	-		
7–358 ppb β -pinene	10–52% ²	Found largest yields at intermediate concentrations		
15 ppb β -pinene	50% ⁵	No yield dependence on relative humidity (0–60%)		
18 ppb limonene	17% ⁴	_		
500 ppb limonene	21–40% ³	Higher yields found with organic vs. $(NH_4)_2SO_4$ seed		
7–395 ppb Δ^3 -carene	15–62% ⁴	-		

¹ Ng et al., 2008, ² Rollins et al., 2009, ³ Spittler et al., 2006, ⁴ Hallquist et al., 1999, ⁵ Fry et al., 2009.

10, 19515-19566, 2010

Anthropogenic influence on biogenic SOA

C. R. Hoyle et al.

Title Page

Abstract Introduction

Conclusions References

Tables Figures

I⁴ ≯I

▼ ...

Back Close

Full Screen / Esc

Printer-friendly Version



Table 2. SOA yields from VOCs in the presence of NO_x .

VOC	Mass Yield	Oxidant	VOC/NO _x ratio (ppbC/ppb NO _x)
Oxygenated compounds			
72 ppb linalool ¹	6%	Photo-oxidation	4
80–230 ppb linalool ²	3–5%	Photo-oxidation	8–11
124 ppb linalool ³	13%	Photo-oxidation	10
78 ppb linalool ²	8%	Ozone	No NO _x
116 ppb terpinen-4-ol ¹	6%	Photo-oxidation	4
70–230 ppb terpinen-4-ol ²	3–6%	Photo-oxidation	8–11
90 ppb terpinen-4-ol ²	34%	Ozone	No NO _x
105 ppb verbenone ³	19%	Photo-oxidation	11
79 ppb methyl chavicol ³	40%	Photo-oxidation	8
Sesquiterpenes			
5–9 ppb α -humulene ¹	32–73%	Photo-oxidation	1–3
46 ppb α -humulene ³	65%	Photo-oxidation	9
6–13 ppb β -caryophyllene ¹	37–79%	Photo-oxidation	3–8
100 ppb β -caryophyllene ²	100-125%	Photo-oxidation	9
37 ppb ppb β -caryophyllene ³	68%	Photo-oxidation	19
118 ppb γ -caryophyllene ³	29%	Photo-oxidation	11
34 ppb longifolene ⁴	65%	Photo-oxidation	19
34 ppb aromadrene ⁴	37%	Photo-oxidation	21

¹ Griffin et al., 1999; ² Hoffmann et al., 1997; ³ Lee et al., 2006; ⁴ Ng et al., 2007b.

10, 19515-19566, 2010

Anthropogenic influence on biogenic SOA

C. R. Hoyle et al.

Title Page

Abstract Introduction

Conclusions References

Tables Figures

I◀ ▶I

Back Close

Full Screen / Esc

Printer-friendly Version



Table 3. The pre-industrial and present day burdens of SOA calculated in several modelling studies. The abbreviations in the last column are as follows: Ox – change in atmospheric oxidants, APOA – changes in anthropogenic POA, BPOA – changes in biogenic POA, NO_x – NO_x effect on SOA yields, BVOC-changed BVOC emissions since pre-industrial period. For a full description of the models, see the individual papers.

Study	Preindustrial burden of SOA (Tg)	Present day burden of SOA (Tg)	Change Tg (% accounted for)	Effects
Chung and Seinfeld (2002)	0.06	0.19	0.13 (216%)	Ox,APOA,BPOA
Tsigaridis et al. (2006)	0.64	0.8	0.16 (25%)	Ox, APOA, BVOC, NO, , BPOA
Hoyle et al. (2009)	0.44	0.70	0.26 (59%)	Ox,APOA,BPOA
Liao and Seinfeld (2005) (baseline scenario)	0.23	0.33	0.10 (43%)	Ox,APOA,BPOA

10, 19515-19566, 2010

Anthropogenic influence on biogenic SOA

C. R. Hoyle et al.

Title Page

Abstract Introduction

Conclusions References

Tables Figures

I◀ ▶I

◀ ▶I

Back

Full Screen / Esc

Close

Printer-friendly Version



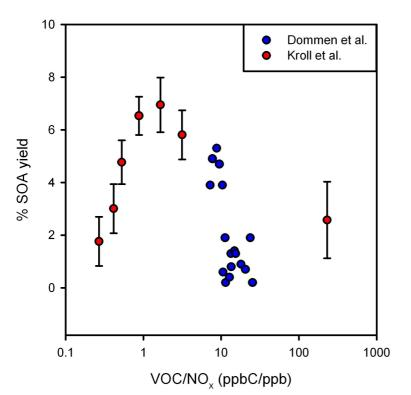


Fig. 1. Percentage yield of SOA vs VOC/NO $_{\rm x}$ ratio, for experiments performed by Dommen et al. (2006) and Kroll et al. (2006). The highest yields are observed at VOC/NO $_{\rm x}$ ratios between 1 and 10. All data are normalized to density = 1.4 g/cm 3 . Because the NO $_{\rm x}$ concentration for the data point at the highest VOC/NO $_{\rm x}$ ratio is <1ppb, this data point represents the lower bound for the VOC/NO $_{\rm x}$ ratios.

10, 19515-19566, 2010

Anthropogenic influence on biogenic SOA

C. R. Hoyle et al.

Title Page

Abstract Introduction

Conclusions References

Tables

l∢ ≯i

Figures

Back Close

Full Screen / Esc

Printer-friendly Version



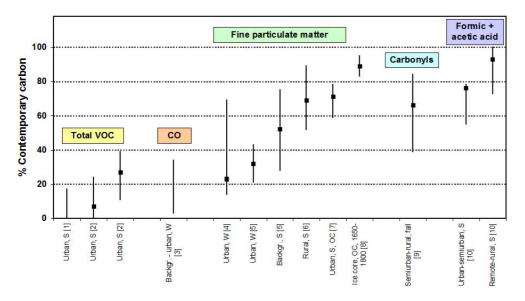


Fig. 2. Relative amount of contemporary carbon in measurements made in different situations and seasons. Ranges are shown together with the median value. Summer is indicated by "S" and winter by "W". The plot is an update of the one shown in Larsen et al. (2001). "Total VOC" are volatile organic compounds excluding methane. [1] (Klouda et al., 1996) [2] (Klouda et al., 2002) [3] (Klouda and Connolly, 1995) [4] (Klinedinst and Currie, 1999a) [5] (Glasius et al., 2009) [6] (Lewis and Stiles, 2006) [7] (Szidat et al., 2009) [8] (Jenk et al., 2006) [9] (Larsen et al., 2001) [10] (Glasius et al., 2001).

10, 19515-19566, 2010

Anthropogenic influence on biogenic SOA

C. R. Hoyle et al.

Title Page

Abstract

Introduction

Conclusions

References

Tables

Figures

I∢









Printer-friendly Version



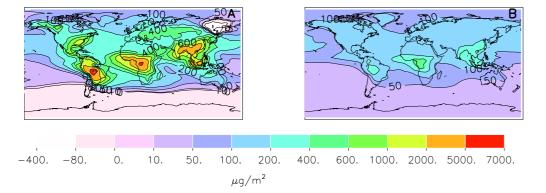


Fig. 3. (A) shows the modelled total column increase in SOA since the pre-industrial period, while **(B)** shows the mass formed directly from anthropogenic SOA precursors.

10, 19515-19566, 2010

Anthropogenic influence on biogenic SOA

C. R. Hoyle et al.

Title Page

Abstract

Introduction

Conclusions

References

Tables

Figures

I∢











Full Screen / Esc

Printer-friendly Version

