

Original Research



UDC 547.513+546.16

O. P. Demchuk^{1,2}, O. O. Grygorenko^{2,3}

- ¹ Institute of Organic Chemistry of the National Academy of Sciences of Ukraine,
- 5 Academician Kukhar str., 02660 Kyiv, Ukraine
- ² Enamine Ltd., 78 Winston Churchill str., 02094 Kyiv, Ukraine
- ³ Taras Shevchenko National University of Kyiv, 60 Volodymyrska str., 01033 Kyiv, Ukraine

The Synthesis and Acid-base Properties of α -(Fluoromethyl)- and α -(Difluoromethyl)-substituted Cyclobutane Building Blocks

Abstract

Aim. To synthesize cyclobutane-derived amines and carboxylic acids bearing CH_2F or CHF_2 groups in the α position; to determine the regularities of the effect of fluoroalkyl substituents on the acid-base properties of the title compounds.

Results and discussion. Synthetic approaches to 1-(fluoromethyl)- and 1-(difluoromethyl)cyclobutanamines, 1-(fluoromethyl)- and 1-(difluoromethyl)cyclobutanecarboxylic acids have been developed. It has been found that the pK_a (pK_a (H)) values measured for the title compounds, as well as for their non-substituted and CF_3 -substituted analogues, are consistent with the electron-withdrawing effect of the corresponding fluoroalkyl substituents.

Experimental part. The synthesis of the title compounds commenced from the known ethyl 1-(hydroxymethyl)cyclobutane-carboxylate or the product of its Swern oxidation (the corresponding aldehyde) and included fluorination, alkaline ester hydrolysis (for carboxylic acids), and modified Curtius rearrangement (for amines). The pK_a value was determined from the pre-equivalence point part of the titration curve using the standard acid-base titration.

Conclusions. A newly developed synthetic approach to 1-(fluoromethyl)- and 1-(difluoromethyl)cyclobutanamines, 1-(fluoromethyl)- and 1-(difluoromethyl)cyclobutanecarboxylic acids allows to obtain the title compounds in multigram quantities (up to 97 g). With a single exception, the acid-base properties of these products, as well as their parent non-substituted and CF₃-substituted analogues, change in a monotonous manner in accordance with inductive electronic effect of the fluorine atom(s).

Keywords: cyclobutane; fluorine; acidity/basicity; amine; carboxylic acid

О. П. Демчук^{1,2}, О. О. Григоренко^{2,3}

- ¹ Інститут органічної хімії Національної академії наук України, вул. Академіка Кухаря, 5, м. Київ, 02660, Україна
- ² ТОВ НВП «Єнамін», вул. Вінстона Черчилля, 78, м. Київ, 02094, Україна
- ³ Київський національний університет імені Тараса Шевченка, вул. Володимирська, 60, м. Київ, 01033, Україна

Синтез та кислотно-основні властивості α -(флуорометил)- та α -(дифлуорометил)заміщених циклобутанових будівельних блоків

Анотація

Мета. Синтезувати аміни та карбонові кислоти на основі циклобутану із групами CH_2F або CHF_2 в α -положенні; визначити закономірності впливу флуороалкільних замісників на кислотно-основні властивості цільових сполук.

Результати та їх обговорення. Було розроблено синтетичні підходи до 1-(флуорометил)- та 1-(дифлуорометил) циклобутанамінів, 1-(флуорометил)- та 1-(дифлуорометил) циклобутанкарбонових кислот. Було визначено, що виміряні показники pK_a (pK_a (H)) одержаних сполук, а також їх незаміщених та CF_3 -заміщених аналогів узгоджуються з електроноакцепторним ефектом відповідних фтороалкільних замісників.

Експериментальна частина. Синтез цільових сполук виходив з відомого етил-1-(гідроксиметил)циклобутанкарбоксилату або продукту його окиснення за Сверном (відповідного альдегіду) та передбачав флуорування, лужний гідроліз естеру (для карбонових кислот) та модифіковане перегрупування Курціуса (для амінів). Показники р $K_{\rm a}$ було визначено із частини кривої титрування до точки еквівалентності шляхом стандартного кислотно-основного титрування.

Висновки. Новий розроблений синтетичний підхід до 1-(флуорометил)- та 1-(дифлуорометил)циклобутанамінів, 1-(флуорометил)- та 1-(дифлуорометил)циклобутанкарбонових кислот дозволяє одержувати цільові сполуки в багатограмових кількостях (аж до 97 г). За єдиним винятком – кислотно-основні властивості цих продуктів, а також відповідних родоначальних незаміщених та СГ₃-заміщених аналогів змінюються монотонним чином згідно з індуктивним електронним ефектом атому(ів) фтору.

Ключові слова: циклобутан; флуор; кислотність/основність; амін; карбонова кислота

Citation: Demchuk, O. P.; Grygorenko, O. O. The synthesis and acid-base properties of α -(fluoromethyl)- and α -(difluoromethyl)-substituted cyclobutane building blocks. *Journal of Organic and Pharmaceutical Chemistry* **2023**, *21* (2), 3–9.

https://doi.org/10.24959/ophcj.23.274017

Received: 16 February 2023; Revised: 18 April 2023; Accepted: 21 April 2023

Copyright© 2023, O. P. Demchuk, O. O Grygorenko. This is an open access article under the CC BY license (http://creativecommons.org/licenses/by/4.0).

Funding: The work was supported by Enamine Ltd., Ministry of Education and Science of Ukraine (grants No. 0121U100387 (21BF037-01M) and 0122U001962 (22BF037-02)), and National Academy of Sciences of Ukraine (grant No. 0119U102718).

Conflict of interests: The authors are employees or consulting scientists at Enamine Ltd. that offers the title compounds from the company's catalog.

Introduction

Introducing fluorinated substituents into the molecules of interest is a well-recognized design approach in modern drug discovery, and it is supported by numerous recent success stories [1–5]. Fluorine atoms or fluoroalkyl groups can improve the compound potency, physicochemical properties relevant to medicinal chemistry, or the metabolic stability. On the other hand, cyclobutane derivatives have become increasingly popular in drug discovery [6, 7] as small sp^3 -rich three-dimensional structural motifs fully compliant with recent trends in this area [8]. Therefore, it is not surprising that functionalized cyclobutanes

containing fluoroalkyl substituents have become very promising building blocks that have already confirmed their value for medicinal chemistry. For example, they were used in the discovery of cannabinoid receptor type 2 (CB₂) antagonists [9], FMS-like tyrosine kinase 3 (FLT3) inhibitors [10], or interleukin-1 receptor-associated kinase 4 (IRAK-4) inhibitors [11] (Figure 1).

Meanwhile, the simplest fluoroalkyl-substituted cyclobutane-derived amines and carboxylic acids have been insufficiently represented in the literature until recently. The corresponding α -, β -, and γ -CF₃-substituted building blocks have been studied most thoroughly (Figure 2) [12–17]. Among the CH₂F- and CHF₂-substituted analogues,

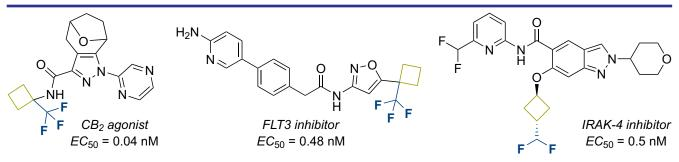


Figure 1. Representatives of MedChem relevant molecules with the α -fluoroalkyl-substituted cyclobutane moiety

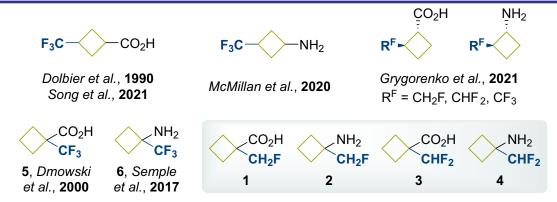


Figure 2. Status quo for fluoroalkylcyclobutanes

β-substituted derivatives were described by our group recently [16]. On the contrary, cyclobutane-derived amines and carboxylic acids bearing $\mathrm{CH_2F}$ or $\mathrm{CHF_2}$ groups in the α position (compounds 1–4) are unknown in the literature to date.

In this work, we were focused on the development of an efficient approach to the synthesis of compounds 1–4 allowing for their preparation on a multigram scale. In addition to that, acid-base properties of the products synthesized, as well as their CF₃-substituted analogues 5 and 6 were evaluated and compared to the parent non-substituted compounds to determine the effects of CH₂F, CHF₂, and CF₃ groups in the series studied.

Results and discussion

The synthetic part of our work commenced from hydroxy ester 7 that was prepared on a 100-g scale starting from ethyl cyclobutane-carboxylate using the method reported [18]. To obtain the CH₂F-substituted series, compound 7 was mesylated and then subjected to the

reaction with tetramethylammonium fluoride (TMAF) in refluxing toluene to give an fluoroorganic intermediate 8 (Scheme 1). Compound 8 was not isolated in a pure form, but subjected to the next step, namely the alkaline hydrolysis, to provide target carboxylic acid 1 (38% yield from 7). The reaction of compound 1 with diphenyl phosphoroyl azide (DPPA) in the presence of triethylamine and then with *tert*-butanol (the modified Curtius reaction protocol) gave carbamate 9 that was immediately subjected to acid-promoted deprotection resulting in amine 2 in the form of hydrochloride (55% yield from 1).

The synthesis of CHF₂-substituted analogues included a similar reaction sequence commencing from aldehyde **10** – a product of the Swern oxidation of compound **7** according to the reported procedure [18]. In particular, deoxoflurionation of compound **10** with morph-DAST in CH₂Cl₂ gave intermediate ester **11** that was subjected to alkaline hydrolysis providing carboxylic acid **3** (58% yield from **10**) (Scheme 2). Surprisingly, the modified Curtius rearrangement protocol described above did not work well with compound **3** when

Scheme 1. Synthetic approach to α -(fluoromethyl)cyclobutanecarboxylic acid and α -(fluoromethyl)cyclobutaneamine

O OEt morph-DAST OEt NaOH,
$$H_2O$$
, MeOH OH O °C to rt F 11 S8 % (from 10) F 3 Teoc Teoc OH O °C to rt F 6 M aq HCl reflux F 12

Scheme 2. S ynthetic approach to α-(difluoromethyl)cyclobutanecarboxylic acid and α-(difluoromethyl)cyclobutaneamine

Table 1. The $pK_a(pK_a(H))$ values of compounds **1–6** (21 °C)

Compound	R ^F	$pK_a(pK_a(H))$	$\Delta p K_a^{[a]}$
1	CH ₂ F	3.66	0.84
3	CHF ₂	3.08	1.42 / 0.71
5	CF ₃	2.90	1.60 / 0.53
c-C₄H ₇ COOH	Н	4.50 [19]	_
2×HCl	CH ₂ F	8.10	1.76
4 ×HCl	CHF ₂	6.62	3.24 / 1.62
6 ×HCl	CF ₃	5.00	4.86 / 1.62
c-C ₄ H ₇ NH ₂	Н	9.86 [19]	_

Note: [a] Compared to the parent non-fluorinated compound; the second number is per one fluorine atom

tert-butanol was used as the reagent for the intermediate isocyanate quenching, possibly due to the steric effects. Meanwhile, Teoc-protected derivative 12 (Teoc – 2-(trimethylsilyl)ethoxy-carbonyl) was formed efficiently when tert-butanol was replaced with 2-(trimethylsilyl)ethanol. After acid-promoted deprotection, amine 4 was obtained as hydrochloride in 64% yield (from 3).

The p K_a values of carboxylic acids 1, 3, and 5, as well as the $pK_a(H)$ values of amines 2, 4, and 6 were determined by the acid-base titration according to the previously reported protocol [19]. It was found that, generally, the pK_a values followed rules-of-thumb reported previously for the analogous acyclic series ($\Delta p K_a \approx 1.7$ and 0.7 per each fluorine atom in the positions β and γ to the (de)protonation site, respectively) [20] (Table 1). These results confirm that the inductive effect of the fluorine atoms is the main factor governing acidic/basic properties within the series studied. The only exception was compound 5 that was somewhat less acidic than might be expected (Figure 3); perhaps, some intramolecular interactions (e.g., H.··F or F.··C=O) might be responsible for this behavior.

Conclusions

A newly developed synthetic approach to 1-(fluoromethyl)- and 1-(difluoromethyl)cyclobutanamines, 1-(fluoromethyl)- and 1-(difluoromethyl)cyclobutanecarboxylic acids allows to obtain the title compounds in multigram quantities (up to 97 g). The acid-base properties of these products, as well as their parent non-substituted and CF_3 -substituted analogues, change in a monotonous manner in accordance with inductive electronic effect of the fluorine atom(s). In particular, the ΔpK_a values were ca. 0.7 and 1.7 units per single fluorine atom for carboxylic acids and amines, respectively. The only exception was 1-(trifluoromethyl)cyclobutanecarboxylic acid that was somewhat less acidic than might be expected;

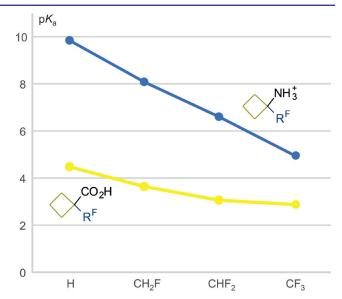


Figure 3. Change in the $pK_a(pK_a(H))$ values of compounds 1-6

perhaps, some intramolecular interactions might be responsible for this behavior.

Experimental part

The solvents were purified according to the standard procedures [21]. All starting materials were available from Enamine Ltd. or purchased from other commercial sources. Melting points were measured on a MPA100 OptiMelt automated melting point system. ¹H, ¹³C{H} and ¹⁹F{H} NMR spectra were recorded on a Bruker 170 Avance 500 spectrometer (at 500 MHz for ¹H NMR, and 126 MHz for ¹³C{H} NMR) and a Varian Unity Plus 400 spectrometer (at 400 MHz for ¹H NMR, 101 MHz for ¹³C{H} NMR, and 376 MHz for ¹⁹F{H} NMR). NMR chemical shifts were reported in ppm (δ scale) upfield from TMS as an internal standard and were referenced using residual NMR solvent peaks at 7.26 and 77.16 ppm for ¹H and ¹³C{¹H} in CDCl₃, 2.50 and 39.52 ppm for 1 H and 13 C{ 1 H} in DMSO- d_{6} , 4.79 for 1 H in D $_{2}$ O. Coupling constants (J) were given in Hz. Spectra were reported as follows: chemical shift (δ, ppm), integration, multiplicity, and coupling constants (Hz).

Table 2. Yields, melting points, HRMS data for compounds 1-4 synthesized

Compound	Yield, %	M. p., °C	HRMS	
1	38 (from 7)	liquid Calculated for $[C_6H_9FO_2-H]^-$ 131.0508. Found 131.0509		
2×HCl	58 (from 1)	178-181 (dec.)	Calculated for $[C_5H_{10}FN+H]^+$ 104.0876. Found 104.0871	
3	58 (from 10)	liquid	quid Calculated for $[C_6H_8F_2O_2-H]^-$ 149.0414. Found 149.0412	
4×HCl	64 (from 3)	188-192 (dec.)	Calculated for $[C_5H_9F_2N+H]^+$ 122.0781. Found 122.0776	

Table 3. ¹H NMR spectra data for compounds 1-4 synthesized

Compound	Solvent	¹H NMR (400 MHz), δ, ppm	
1	CDCl₃	1.95 – 2.22 (4H, m); 2.52 (2H, dd, <i>J</i> = 8.8, 7.8 Hz); 4.66 (2H, d, <i>J</i> = 47.2 Hz); 11.04 (1H, s)	
2×HCl ^[a]	DMSO-d ₆	1.78-1.94 (2H, m); 1.94-2.09 (2H, m); 2.27-2.36 (2H, m); 4.66 (2H, d, <i>J</i> = 47.2 Hz); 8.81 (3H, s)	
3	CDCl₃	1.96-2.21 (2H, m); 2.36-2.65 (4H, m); 6.11 (1H, t, J = 56.5 Hz); 10.66 (1H, br. s)	
4 ×HCl	DMSO-d ₆	1.76-1.93 (1H, m); 1.91-2.07 (1H, m); 2.19-2.32 (2H, m); 2.32-2.46 (2H, m); 6.43 (1H, t, <i>J</i> = 54.6 Hz); 9.15 (3H, s)	

Note: [a] At 500 MHz

Table 4. ¹³C NMR spectra data for compounds 1-4 synthesized

Compound	Solvent	¹³ C{ ¹ H} NMR (126 MHz), δ, ppm	
1 ^[a]	CDCl ₃	15.6; 26.0 (d, <i>J</i> = 6.4 Hz); 47.2 (d, <i>J</i> = 19.6 Hz); 85.3 (d, <i>J</i> = 173 Hz); 180.9 (d, <i>J</i> = 4.1 Hz)	
2×HCl	$DMSO ext{-}d_6$	14.0; 27.5 (d, J = 6.3 Hz); 55.4 (d, J = 18.3 Hz); 84.8 (d, J = 171 Hz)	
3	CDCl ₃	15.2; 23.4 (t, J = 4.5 Hz); 49.3 (t, J = 23.4 Hz); 115.0 (t, J = 242 Hz); 178.2	
4 ×HCl	DMSO-d ₆	13.8; 25.8 (t, J = 3.8 Hz); 56.0 (t, J = 22.8 Hz); 115.2 (t, J = 244 Hz)	

Note: [a] At 151 MHz

High-resolution mass spectra were obtained on an Agilent 1260 Infinity UHPLC instrument coupled with an Agilent 6224 Accurate Mass TOF mass spectrometer.

For compounds 1–4 synthesized, the yields, melting points, data of high-resolution mass spectra (HRMS) (Table 2), ¹H NMR spectra (Table 3), ¹³C NMR spectra (Table 4), and ¹⁹F NMR spectra (Table 5) were given in a tabular format.

1-(Fluoromethyl)cyclobutanecarboxylic acid (1)

To a pre-cooled (-15 °C) solution of compound 7 [18] (120 g, 0.76 mol) and Et₃N (125 mL, 0.90 mol) in CH₂Cl₂ (1000 mL), MsCl (65.8 mL, 0.85 mol) was added in a dropwise manner while keeping the internal temperature below -10 °C. After additional stirring for 30 min, the thick suspension obtained was washed with ice-cold water (3×150 mL), the organic layer was dried over Na₂SO₄ and evaporated under reduced pressure to give a crude mesylate (ca. 185 g), which was immediately used in the next step without purification.

The amount of the mesylate obtained and freshly dried TMAF (119 g, 1.28 mol) were mixed in toluene (900 mL), and the resulting mixture was stirred at reflux overnight. The progress of the reaction was monitored by ¹H NMR; in case

Table 5. 19 F NMR spectra data for compounds 1-4 synthesized

Compound	Solvent	¹⁹ F{¹H} NMR (376 MHz), δ, ppm
1	CDCl ₃	-223.5
2×HCl	$DMSO ext{-}d_6$	-226.9
3	CDCl ₃	-129.5
4 ×HCl	DMSO-d ₆	-133.0

of incomplete conversion an additional portion of TMAF was added. After the reaction completion, the resulting mixture was cooled to room temperature, diluted with hexanes (700 mL), washed with ice-cold water (3×200 mL), dried over Na_2SO_4 and evaporated under reduced pressure to give a crude compound 8 (ca. 110 g).

The amount of compound 8 obtained was dissolved in MeOH (800 mL), and the solution was cooled to 0 °C on an ice-water bath. An aqueous solution of KOH (47.6 mL, 0.50 M, 0.85 mol) was added while keeping the internal temperature below 5 °C. The resulting turbid solution was stirred for 2 h, and most of the organic solvent was evaporated under reduced pressure. The residue was washed with $\mathrm{CH_2Cl_2}$ (2×100 mL), $t\mathrm{BuOMe}$ (2×100 mL), diluted with a fresh portion of $\mathrm{CH_2Cl_2}$ (300 mL), and acidified with 10% aq NaHSO₄ (1100 mL). The aqueous layer was additionally

washed with CH₂Cl₂ (2×300 mL) and discarded. The combined organic layers were washed with brine (2×100 mL), dried over Na₂SO₄, and evaporated under reduced pressure to give compound 1 as a beige solid (38.2 g, 0.29 mol, 38% yield over three steps).

1-(Fluoromethyl)cyclobutanamine hydrochloride (2×HCl)

To a solution of compound 1 (38.2 g, 0.29 mol) in toluene (500 mL), Et₃N (61.4 mL, 0.44 mol) was added in one portion. The resulting solution was cooled to 0 °C on an ice-water bath, and DPPA (87.8 g, 0.32 mol) was added portionwise while keeping the internal temperature below 5 °C. After the addition, the reaction mixture was slowly heated to 70 °C and then stirred at the same temperature for 3 h. After the gas evolution ceased, the mixture was heated to intensive reflux, and tert-butanol (83 mL, 0.87 mol) was added in a dropwise manner, following by additional stirring at reflux overnight. The resulting solution was cooled to room temperature, diluted with t-BuOMe (300 mL), washed successively with 10% aq KHSO₄ (2×100 mL), saturated aq NaHCO₃ (2×100 mL), and brine (50 mL). The organic phase was dried over Na₂SO₄ and evaporated under reduced pressure to give a crude compound **9** (ca. 43.3 g).

To a solution of the amount of **9** obtained in tBuOMe (250 mL), 10 M HCl in 1,4-dioxane (35 mL) was added in one portion at 0 °C, and the resulting mixture was stirred overnight. The resulting suspension was filtered, the precipitate was washed with tBuOMe (3×75 mL) and dried in vacuo (0.1 mbar) to give target product **2**×HCl as a colorless solid (22.7 g, 0.16 mol, 55% yield over two steps).

1-(Difluoromethyl)cyclobutanecarboxylic acid (3)

To an ice-cold solution of aldehyde 10 [18] (174 g, 1.11 mol) in $\mathrm{CH_2Cl_2}$ (2 L), a solution of morph-DAST (291 g, 1.67 mol) in $\mathrm{CH_2Cl_2}$ (300 mL) was added dropwise while maintaining the temperature below 5 °C. When the addition was complete, the resulting mixture was left to stir at room temperature overnight. The reaction mixture was slowly poured into saturated aq NaHCO₃, the aqueous phase was separated and extracted with $\mathrm{CH_2Cl_2}$ (500 mL). The combined organic extracts were washed with brine (200 mL), dried over $\mathrm{Na_2SO_4}$, and evaporated in vacuo.

The residue was purified by distillation (b. p. $51 \,^{\circ}\text{C}$ / $5 \,^{\circ}\text{mbar}$) to give crude ester $11 \,^{\circ}$ (ca. $125 \,^{\circ}\text{g}$) as a colorless liquid.

To a solution of the amount of compound 11 obtained in MeOH (1 L), NaOH (84.3 g, 2.11 mol) was added portionwise (an exotherm was observed during the addition). After 2 h of stirring, the reaction mixture was evaporated *in vacuo* and partitioned between water (1 L) and $\mathrm{CH_2Cl_2}$ (1 L). The organic phase was discarded, and the aqueous phase was acidified with 6 M aq HCl to to pH ca. 3, extracted with $\mathrm{CH_2Cl_2}$ (2×1 L). The combined organic phases were washed with brine (300 mL), dried over $\mathrm{Na_2SO_4}$, and evaporated to give carboxylic acid 3 (97.0 g, 58% from 10) as a colorless oil.

1-(Difluoromethyl)cyclobutanamine hydrochloride (4×HCl)

To a solution of carboxylic acid 3 (97.0 g, 0.646 mol) in toluene (1 L), $\rm Et_3N$ (99.0 g, 0.711 mol) was added, and the resulting mixture was heated to 100 °C. DPPA (179 g, 0.65 mol) was added dropwise at such a rate to maintain a gentle reflux. When the gas evolution ceased, 2-(trimethylsilyl)ethanol (84.1 g, 0.711 mol) was added in one portion, and the heating was continued for 18 h. The reaction mixture was allowed to cool to room temperature, washed with saturated aq $\rm K_2CO_3$ (300 mL), brine (300 mL), dried over $\rm Na_2SO_4$, and evaporated in vacuo to give carbamate 12 (ca. 141 g) as a brown solid used in the next step without further purification.

The amount of compound 12 obtained was suspended in 6 M aq HCl and refluxed until all solids dissolved. The resulting mixture was evaporated to dryness and triturated with *t*BuOMe (1 L). The precipitate was filtered, washed with *t*BuOMe (2×400 mL), and dried in vacuo to give 4×HCl (84.1 g, 64% yield) as a colorless solid.

Acknowledgments

The authors thank Dr. O. V. Hryshchuk, O. S. Liashuk, and Y. Y. Yurov for their help with the synthesis, O. Kovalenko and M. Bolgova – with pK_a determinations, Prof. Dr. D. M. Volochnyuk and B. V. Vashchenko for insightful discussions, Prof. Dr. A. O. Tolmachov for his encouragement and support, and all the brave defenders of Ukraine for making this publication possible.

References

- 1. Gillis, E. P.; Eastman, K. J.; Hill, M. D.; Donnelly, D. J.; Meanwell, N. A. Applications of Fluorine in Medicinal Chemistry. *J. Med. Chem.* **2015**, *58*, 8315–8359. https://doi.org/10.1021/acs.jmedchem.5b00258.
- 2. Mei, H.; Remete, A. M.; Zou, Y.; Moriwaki, H.; Fustero, S.; Kiss, L.; Soloshonok, V. A.; Han, J. Fluorine-Containing Drugs Approved by the FDA in 2019. *Chinese Chem. Lett.* **2020**, *31*, 2401–2413. https://doi.org/10.1016/j.cclet.2020.03.050.
- 3. Yerien, D. E.; Bonesi, S.; Postigo, A. Fluorination Methods in Drug Discovery. *Org. Biomol. Chem.* **2016**, *14*, 8398–8427. https://doi.org/10.1039/C6OB00764C.
- 4. Inoue, M.; Sumii, Y.; Shibata, N. Contribution of Organofluorine Compounds to Pharmaceuticals. *ACS Omega* **2020**, *5*, 10633–10640. https://doi.org/10.1021/acsomega.0c00830.
- 5. Han, J.; Remete, A. M.; Dobson, L. S.; Kiss, L.; Izawa, K.; Moriwaki, H.; Soloshonok, V. A.; O'Hagan, D. Next Generation Organofluorine Containing Blockbuster Drugs. *J. Fluor. Chem.* **2020**, *239*, 109639. https://doi.org/10.1016/j.jfluchem.2020.109639.
- 6. van der Kolk, M. R.; Janssen, M. A. C. H.; Rutjes, F. P. J. T.; Blanco-Ania, D. Cyclobutanes in Small-Molecule Drug Candidates. *ChemMedChem* **2022**, *17* (9), e202200020. https://doi.org/10.1002/cmdc.202200020.
- 7. Li, J.; Gao, K.; Bian, M.; Ding, H. Recent Advances in the Total Synthesis of Cyclobutane-Containing Natural Products. *Org. Chem. Front.* **2019**, *7*, 136–154. https://doi.org/10.1039/C9Q001178A.
- 8. Grygorenko, O. O.; Volochnyuk, D. M.; Ryabukhin, S. V.; Judd, D. B. The Symbiotic Relationship Between Drug Discovery and Organic Chemistry. *Chem. Eur. J.* **2020**, *26*, 1196–1237. https://doi.org/10.1002/chem.201903232.
- 9. Abdel-Magid, A. F. Cannabinoid Receptor Agonists for the Potential Treatment of Pain, Neurological Disorders, Fibrotic Diseases, Obesity, and Many More. ACS Med. Chem. Lett. **2021**, *12*, 1188–1190. https://doi.org/10.1021/acsmedchemlett.1c00331.
- 10. Liu, G.; Abraham, S.; Liu, X.; Xu, S.; Rooks, A. M.; Nepomuceno, R.; Dao, A.; Brigham, D.; Gitnick, D.; Insko, D. E.; Gardner, M. F.; Zarrinkar, P. P.; Christopher, R.; Belli, B.; Armstrong, R. C.; Holladay, M. W. Discovery and Optimization of a Highly Efficacious Class of 5-Aryl-2-Aminopyridines as FMS-like Tyrosine Kinase 3 (FLT3) Inhibitors. *Bioorg. Med. Chem. Lett.* 2015, 25, 3436–3441. https://doi.org/10.1016/j.bmcl.2015.07.023.
- 11. Peterson, E. A.; Evans, R.; Gao, F.; Bolduc, P.; Pfaffenbach, M.; Xin, Z. 2*H*-Indazole Derivatives and Their Use in the Treatment of Disease. WO2020263967A1, Jun 24, 2020.
- 12. Han, S.; Thoresen, L.; Jung, J. K.; Zhu, X.; Thatte, J.; Solomon, M.; Gaidarov, I.; Unett, D. J.; Yoon, W. H.; Barden, J.; Sadeque, A.; Usmani, A.; Chen, C.; Semple, G.; Grottick, A. J.; Al-Shamma, H.; Christopher, R.; Jones, R. M. Discovery of APD371: Identification of a Highly Potent and Selective CB2 Agonist for the Treatment of Chronic Pain. *ACS Med. Chem. Lett.* **2017**, *8*, 1309–1313. https://doi.org/10.1021/acsmedchemlett.7b00396.
- 13. Dolbier, W. R.; Gray, T. A.; Keaffaber, J. J.; Celewicz, L.; Koroniak, H. Kinetic and Thermodynamic Effects in the Thermal Electrocyclic Ring-Openings of 3-Fluorocyclobutene, 3,3-Difluorocyclobutene, and 3-(Trifluoromethyl)Cyclobutene. *J. Am. Chem. Soc.* **1990**, *112*, 363–367. https://doi.org/10.1021/ja00157a055.
- 14. Song, Z. J.; Qi, J.; Emmert, M. H.; Wang, J.; Yang, X.; Xiao, D. Two Scalable Syntheses of 3-(Trifluoromethyl)Cyclobutane-1-Carboxylic Acid. Org. Process Res. Dev. 2021, 25, 82–88. https://doi.org/10.1021/acs.oprd.0c00422.
- 15. Sarver, P. J.; Bacauanu, V.; Schultz, D. M.; DiRocco, D. A.; Lam, Y. hong; Sherer, E. C.; MacMillan, D. W. C. The Merger of Decatungstate and Copper Catalysis to Enable Aliphatic C(sp³)–H Trifluoromethylation. *Nat. Chem.* **2020**, *12*, 459–467. https://doi.org/10.1038/s41557-020-0436-1.
- 16. Demchuk, O. P.; Hryshchuk, O. V.; Vashchenko, B. V.; Trofymchuk, S. A.; Melnykov, K. P.; Skreminskiy, A.; Volochnyuk, D. M.; Grygorenko, O. O. Fluoroalkyl-Containing 1,2-Disubstituted Cyclobutanes: Advanced Building Blocks for Medicinal Chemistry. *Eur. J. Org. Chem.* **2021**, 87–95. https://doi.org/10.1002/ejoc.202001345.
- 17. Dmowski, W.; Wolniewicz, A. Selective Reactions of 1,1-Cycloalkanedicarboxylic Acids with SF₄. A Route to 1,1-Bis(Trifluoromethyl) Cycloalkanes, 1-Fluoroformyl-1-(Trifluoromethyl)Cycloalkanes and 1-(Trifluoromethyl)-1-Cycloalkanecarboxylic Acids. *J. Fluor. Chem.* 2000, 102, 141−146. https://doi.org/10.1016/S0022-1139(99)00233-X.
- 18. Iwasaki, M.; Yorimitsu, H.; Oshima, K. Synthesis of (2-Arylethylidene)Cyclobutanes by Palladium-Catalyzed Reactions of Aryl Halides with Homoallyl Alcohols Bearing a Trimethylene Group at the Allylic Position. *Synlett* **2009**, 2009, 2177–2179. https://doi.org/10.1055/s-0029-1217703.
- 19. Holovach, S.; Melnykov, K. P.; Skreminskiy, A.; Herasymchuk, M.; Tavlui, O.; Aloshyn, D.; Borysko, P.; Rozhenko, A. B.; Ryabukhin, S. V.; Volochnyuk, D. M.; Grygorenko, O. O. Effect of *gem*-Difluorination on the Key Physicochemical Properties Relevant to Medicinal Chemistry: The Case of Functionalized Cycloalkanes. *Chem. Eur. J.* **2022**, *28* (19), e202200331. https://doi.org/10.1002/chem.202200331.
- 20. Morgenthaler, M.; Schweizer, E.; Hoffmann-Röder, A.; Benini, F.; Martin, R. E.; Jaeschke, G.; Wagner, B.; Fischer, H.; Bendels, S.; Zimmerli, D.; Schneider, J.; Diederich, F.; Kansy, M.; Müller, K. Predicting and Tuning Physicochemical Properties in Lead Optimization: Amine Basicities. *ChemMedChem* **2007**, *2*, 1100–1115. https://doi.org/10.1002/cmdc.200700059.
- 21. Armarego, W. L. F.; Chai, C. *Purification of Laboratory Chemicals*, 5th ed.; Elsevier: Oxford, 2003, 632 pp. https://doi.org/10.1016/B978-0-7506-7571-0.X5000-5.

Information about the authors:

Oleksandr P. Demchuk, Ph.D. Student of the Medicinal Chemistry Department, Institute of Organic Chemistry of the National Academy of Sciences of Ukraine; Chemist at Enamine Ltd.; https://orcid.org/0009-0007-4002-4823.

Oleksandr O. Grygorenko (corresponding author), Dr.Sci. in Chemistry, Head of the Organic Chemistry Department, Taras Shevchenko National University of Kyiv; Consulting Scientist, Enamine Ltd.; https://orcid.org/0000-0002-6036-5859; e-mail for correspondence: gregor@univ.kiev.ua.