

Revista Colombiana de Ciencias Pecuarias

Bayesian estimates of genetic parameters for reproductive traits in Nellore cows raised on pasture in tropical regions[#]

Estimación bayesiana de parámetros genéticos para características reproductivas en vacas Nelore bajo pastoreo en condiciones tropicales

Estimativas bayesianas de parâmetros genéticos para características reprodutivas em vacas da raça Nelore pastando em condições tropicais

Cláudio Ulhôa Magnabosco¹, Zoo, PhD; Fernando Brito Lopes^{2*}, Zoo, PhD; Guilherme Jordão de Magalhaes Rosa³, Zoo, PhD; Roberto Daniel Sainz⁴, AnSc, PhD.

¹Embrapa Cerrados, BR 020, km 18, Planaltina, DF, Brazil.

²Honorary Associate. University of Wisconsin, Madison, WI, USA.

³University of Wisconsin, Madison, WI, USA.

⁴University of California, Davis, CA, USA.

(Received: March 27, 2015; accepted: January 30, 2016)

doi: 10.17533/udea.rccp.v29n2a05

Summary

Background: Nellore cows are well adapted to tropical conditions, and they have good maternal ability as well as long and prolific reproductive life. **Objective:** to estimate (co)variances and genetic parameters for calving interval (CI), age at first calving (AFC), gestation length (GL), and days open (DO) in Nellore cows. **Methods:** covariance components and genetic parameters were estimated using multi-trait Bayesian procedures. **Results:** three traits had low but statistically significant heritabilities, averaging 0.05, 0.10, and 0.04 for CI, GL, and DO, respectively, whereas age at first calving had a higher heritability (0.36). The permanent environmental effects for CI, GL, and DO were also low, averaging 0.08, 0.07, and 0.15, respectively. The genetic correlations between AFC and CI, AFC and GL, AFC and DO, GL and CI, CI and DO, GL and DO were 0.20, 0.12, 0.11, 0.02, 0.92, and -0.21, respectively. Selection for shorter CI would contribute towards decreasing DO. However, selection for decreased GL could result in a greater number of DO. Despite the

To cite this article: Ulhôa C, Brito F, de Malgalhaes GJ, Sainz RD. Bayesian estimates of genetic parameters for reproductive traits in Nellore cows raised on pasture in tropical regions. Rev Colomb Cienc Pecu 2016; 29:119-129.

^{*} Corresponding author: Fernando Brito Lopes, Postdoctoral researcher/CNPq and Honorary Associate at University of Wisconsin, Madison, 436 Animal Science Building 1675 Observatory Dr., Madison, WI 53706 USA. Tel.: +1 608 320 3506. E-mail: camult@gmail.com

favorable genetic correlations, the direct selection responses for these traits would be low. **Conclusion:** reproductive traits are strongly influenced by environmental effects. Changes in management and environmental factors could rapidly improve reproductive performance of Polled Nellore herds. Genetic selection for these traits should produce a much slower but permanent response.

Keywords: animal breeding, beef cattle, fertility, reproductive efficiency, zebu.

Resumen

Antecedentes: las vacas Nelore se adaptan bien a las condiciones tropicales, y tienen buena habilidad materna, así como larga y prolífica vida reproductiva. Objetivo: evaluar la estimación de las (co)varianzas y los parámetros genéticos para el intervalo entre partos (CI), la edad al primer parto (AFC), duración de la gestación (GL) y el período de servicio (DO) en vacas Nelore. Métodos: los componentes de covarianza y los parámetros genéticos fueron estimados por procedimientos multivariados Bayesianos. Resultados: tres características, CI, GL y DO presentaron bajos promedios de heredabilidad, promediando 0,05, 0,10 y 0,04, respectivamente, mientras que la edad al primer parto presentó una heredabilidad más alta (0,36). Los efectos ambientales permanentes del CI, GL y DO también resultaron con estimaciones bajas, con promedios de 0,08, 0.07 y 0.15, respectivamente. Las estimaciones de las correlaciones genéticas entre AFC y CI, AFC y GL, AFC y DO, GL y CI, CI y DO, GL y DO fueron 0,20, 0,12, 0,11, 0,02, 0,92 y 0,21, respectivamente. La selección para un CI reducido puede contribuir a una reducción de los DO. Sin embargo, la reducción de la GL puede dar lugar a un mayor DO. A pesar de las favorables estimaciones de la correlación genética, la respuesta a la selección directa de estos rasgos sería baja. Conclusión: las características reproductivas se ven fuertemente afectadas por efectos ambientales. Así, los cambios en la gestión y las condiciones ambientales dan lugar a una mejora rápida de estas características, mientras que la selección genética produce cambios más lentos pero permanentes.

Palabras clave: cebú, eficiencia reproductiva, fertilidad, ganado de carne, mejoramiento animal.

Resumo

Antecedentes: vacas da raça Nelore são bem adaptadas às condições tropicais e apresentam boa habilidade materna, bem como elevada longevidade e prolificidade. **Objetivos:** avaliar a estimativa de (co)variâncias e parâmetros genéticos para o intervalo de partos (IEP), idade ao primeiro parto (IPP), duração da gestação (DG) e período de serviço (PS) em vacas da raça Nelore. **Métodos:** componentes de covariância e parâmetros genéticos foram estimados por meio de procedimentos bayesianos multi-característicos. **Resultados:** três características apresentaram baixa herdabilidade, com média de 0,05, 0,10 e 0,04 para IEP, DG e PS, respectivamente, já a idade ao primeiro parto apresentou maior herdabilidade (0,36). Os efeitos de permanentes associados á IEP, DG e PS também apresentaram baixas estimativas, 0,08, 0,07 e 0,15, respectivamente. As estimativas de correlação genética entre IPP e IEP, IPP e DG, IPP e PS, IEP e DG, IEP e PS, e DG e PS foram de 0,20, 0,12, 0,11, 0,02, 0,92 e -0,21, respectivamente. A seleção para redução do IEP poderá contribuir para uma significativa redução PS. No entanto, a seleção para redução do DG poderá resultar em aumento do PS. Apesar das favoráveis estimativas de correlações genéticas, a resposta de seleção direta para essas características seria baixa. **Conclusão:** as características reprodutivas são fortemente afetadas por efeitos ambientais. Assim, as mudanças nas condições de manejo e ambientais resultariam em uma melhora expressiva dessas características, enquanto que a seleção genética produziria melhorias mais lentas, porém permanentes.

Palavras chave: bovinos de corte, eficiência reprodutiva, fertilidade, melhoramento animal, zebu.

Introduction

Reproductive performance is the most important component of production efficiency in beef production systems. However, reproductive traits in cattle are difficult to measure, report and interpret. This is particularly true for pasture mating situations, where information on females is extremely limited. In these situations, the only information readily available is whether or not a cow produces a calf, and when it calves (Cammack *et al.*, 2009; Yagüe *et al.*, 2009). A delay in conception due to poor fertility prolongs the calving interval and causes a shift in the calving pattern, which can lead to culling. Calving interval -the period between calving and conception- directly influences the profitability of beef cattle systems since it determines the number of calves born. Calving interval also impacts the generation interval, which limits the intensity of selection. Calving interval includes both days open and gestation length. Ideally, days open varies between two and three months, allowing for uterine involution and return of ovarian activity and production of one calf annually. Gestation length is also an important trait because animals with longer gestations must have fewer days open in order to maintain a 365 day calving interval. Thus, decreases in both traits can improve reproductive efficiency of cattle herds (Azevêdo *et al.*, 2006).

The Nellore breed is the mainstay of the beef industry in Brazil. Nellore cows are well adapted to tropical conditions, have good maternal ability, low incidence of dystocia and a long and prolific reproductive life. However, like other *Bos indicus* breeds, Nellore cattle tend to reach puberty later than *Bos taurus* breeds (Sanders, 1980). There is a great variability for age at first calving in Nellore cattle (Gunski *et al.*, 2001), which indicates the possibility of genetic selection to reduce this age. Therefore, this research was carried out to estimate and analyze the genetic parameters for reproductive traits of Polled Nellore cows in order to inform selection programs and to improve herd reproductive efficiency of the breed.

Materials and methods

Data were obtained from OB Group herds, located in Midwestern Brazil, in Pontes e Lacerda, Mato Grosso, a region with transitional vegetation between the Cerrado biome and the Amazon rainforest. It is a region of humid tropical climate, with an average altitude of 254 meters above sea level and average annual precipitation of 1,500 mm.

The traits analyzed included: age at first calving (AFC), calving interval (CI), gestation length (GL) and days open (DO). Data on reproductive performance were collected from 1977 to 2009. Data were edited for consistency of pedigree information and correct dates of birth, calving and weighing. Records with anomalies in pedigree information and dates were discarded. Also discarded were records of animals with AFC greater than 2,200 days, CI less

than 300 and greater than 750 days, DO less than 40 and greater than 280 days and GL less than 260 and greater than 310 days. After data editing, the dataset was composed of 9,663, 28,785, 24,529, and 27,944 records of AFC, CI, DO, and GL, respectively. The pedigree, data structure, and summary statistics for each trait are presented in Table 1.

 Table 1. Description of the final data set and statistical summary for reproductive traits in Polled Nellore cows.

Statistic	Trait				
	CI	AFC	GL	DO	
Animals	28,785	9,663	27,944	24,529	
Sires	346	388	390	351	
Dams	4,854	5,590	5,785	4,901	
Contemporary groups	28	26	25	26	
Mean (days)	434.04	1,234.78	296.56	100.47	
Standard deviation (days)	100.65	250.58	7.6	52.29	
Coefficient of variation (%)	23.19	20.29	2.56	52.04	
Minimum (days)	300	708	260	40	
Maximum (days)	750	2,200	310	280	

CI: calving interval; AFC: age at first calving; GL: gestation length; DO: days open.

Genetic analyses were carried out fitting a model that included the following effects: age of the cow as covariate; sex of the calf coded at two levels (male or female); season of birth, calving season, and mating season all coded at four levels (from January 1 to March 31, from April 1 to June 30, from July 1 to September 30, and from October 1 to December), calving year, birth, and mating years, and herd.

Fixed effects included in the model were: for AFC, herd-year-season of birth of cow and sex of the calf; for CI and DO, herd-year-season of calving and sex of the calf; and for GL, herd-year-season of mating and sex of the calf. To define the fixed effects included in the contemporary group (CG), statistical analyses were performed using the least-squares method, and stepwise regression, through the GLM and REG procedures, respectively -SAS 9.2 program (SAS Institute Inc., Cary, NC, 2004)-. The CG with fewer than three records and sires with fewer than three offspring were also removed from the final data file.

The animal model used for AFC and CI included CG and mating method (natural service or artificial insemination), age of cow as a covariate (linear and quadratic effects), and random effects of animal and residual. For CI, DO, and GL, the models included random animal, permanent environmental effects and residual. For GL, the model also included CG and mating method. For DO, the model also included CG and age of cow as covariate (linear and quadratic effect).

The analyses were conducted by fitting single and two-trait animal models. In matrix notation the mixed linear models for AFC (1) and CI, GL and DO (2) were:

$$y = X\beta + Z_1 a + e$$
(1)
$$y = X\beta + Z_1 a + Z_2 p e + e$$
(2)

Where:

 β = is the fixed effects vector associated with the observation (records) vector *y* by the known matrix *X* and *a*.

pe = are the random effects vector (additive genetic and permanent environmental effects) associated with records in y by the incidence matrix Z_1 and Z_2 .

e = is the residuals vector.

Covariance components and genetic parameters for the four analyzed traits were estimated via a Bayesian procedure using MTGSAM software (Multiple Trait using Gibbs Sampler under Animal Model; Van Tassell and Van Vleck, 1996). The prior distributions of the additive values (a), the permanent environmental effects (pe) and the residual effects (e) were:

$$p(a|\sigma_a^2) \sim N(0, A\sigma_a^2)$$
$$p(pe|\sigma_{pe}^2) \sim N(0, A\sigma_{pe}^2)$$
$$p(e|\sigma_e^2) \sim N(0, A\sigma_e^2)$$

Where:

A = is the additive relationship matrix.

I = is the identity matrix.

 $\sigma_{a}^{2}, \sigma_{pe}^{2}, \sigma_{e}^{2}$ are the genetic additive, permanent environmental and residual variances, respectively.

It is also assumed that both the systematic effects listed above and the (co)variance components included in the fitted model have a uniform Gaussian *a priori* distribution, whilst the conditional distributions of the additive, permanent environmental and residual variances have an inverse Wishart distribution (Sorensen and Gianola, 2002).

The marginal posterior distribution for each parameter is obtained via integration of multivariate density functions using a Gibbs sampling procedure, with a period of data collection for multi-trait analyses of 1,500,000 interations, a burn-in period of 500,000 interations, of 2,500,000 interations, and a burn-in period of 500,000 interations for single-trait analyses. The final file was composed of samples collected every 1,000 and 2,000 interactions for multi- and single-trait analyses. The estimates for each parameter included in the model were given with the corresponding Bayesian interval, defined by the 95% highest posterior density (HPD95).

Breeding values were calculated utilizing all pedigree information available. Genetic trends were computed as a linear regression of average predicted breeding values for the traits versus the dam's birth year using the REG procedure (SAS, 2004), according to Filho *et al.* (2005).

Results

Means for AFC, CI, GL, and DO were 1,234.78 \pm 250.58, 434.04 \pm 100.65, 296.56 \pm 7.6, and 100.47 \pm 52.29 days, respectively. The posterior variances, standard deviations and credibility intervals along with the means, medians of the variance components and heritabilities for the single-trait models of the female traits are shown in Table 2. The mean and median for the reproductive trait variance components were similar to each other. The measures of central tendency of genetic parameter values were identical, indicating that these posterior marginal distributions tended to symmetry.

Trait	Parameter	Mean	Standard- deviation	Median _	Credibility region (%)	
					2.5	97.5
AFC	h² _a	0.36	0.03	0.36	0.35	0.36
	Ο ² _a	5458.84	507.00	5461.13	5436.60	5481.07
	σ² _e	9702.41	385.89	9697.95	9685.48	9719.33
CI	h² _a	0.05	0.01	0.05	0.05	0.06
	t	0.08	0.01	0.08	0.08	0.09
	σ² _a	63.32	10.46	62.95	62.86	63.78
	σ² _{pe}	35.11	9.19	34.89	34.71	35.52
	σ² _e	1204.36	13.27	1204.09	1203.77	1204.94
GL	h² _a	0.10	0.01	0.10	0.10	0.11
	t	0.15	0.01	0.15	0.15	0.16
	Ο ² _a	2.77	0.34	2.76	2.76	2.79
	σ² _{pe}	1.45	0.29	1.44	1.43	1.46
	σ _e	24.39	0.26	24.39	24.38	24.40
DO	h² _a	0.04	0.01	0.04	0.03	0.04
	t	0.07	0.01	0.07	0.07	0.08
	σ² _a	24.79	4.89	24.67	24.58	25.01
	σ² _{pe}	23.11	5.01	22.90	22.89	23.33
	σ² _e	679.87	7.33	679.54	679.55	680.20

σ²_a: Genetic additive variance; σ²_{ne}: permanent environmental variance; σ²_e: Residual variance; h²_a: genetic additive heritability; t: repeatability.

Three of the four traits showed low but statistically significant heritabilities, with averages of 0.05, 0.10, and 0.04 for CI, GL, and DO, respectively, whereas AFC had a higher heritability of 0.36. The permanent environmental components associated with CI, GL, and DO were also low, averaging 0.08, 0.07, and 0.15, respectively. All the estimates of heritability and repeatability showed narrow HPD95 bounds.

Estimates of posterior density and traces of heritability estimates for AFC, CI, GL, and DO are shown in Figure 1, and repeatability estimates are shown in Figure 2. Table 3 gives the estimates of the mean, standard deviation, median and bounds of HPD95 of the marginal posterior distribution of genetic correlations between each pair of traits analyzed.

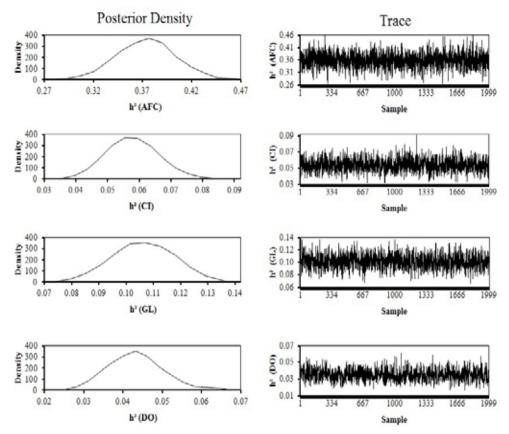


Figure 1. Estimates of posterior density and traces of heritability estimates (h²) for age at first calving (AFC), calving interval (CI), gestation length (GL), and days open (DO) by single-trait analyses.

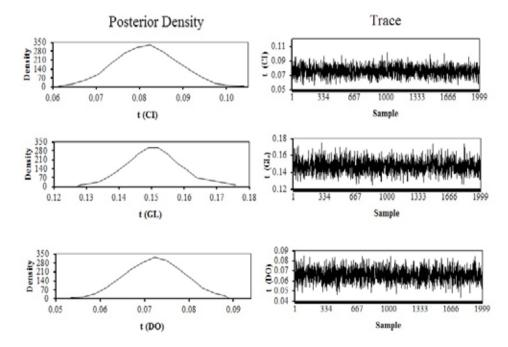


Figure 2. Estimates of posterior densities and traces of repeatability estimates (t) for calving interval (CI), gestation length (GL) ,and days open (DO) by single-trait analyses.

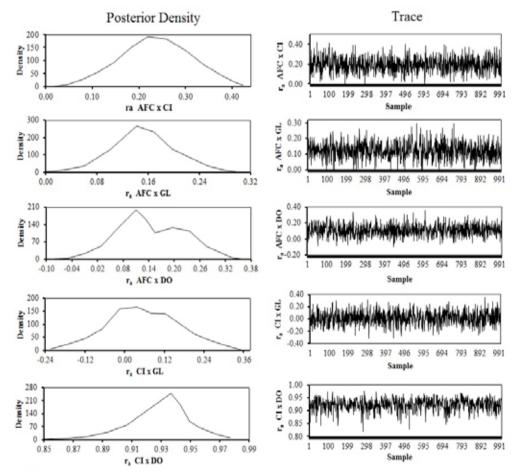
Rev Colomb Cienc Pecu 2016; 29:119-129

Table 3. Estimates of the means, standard-deviations, medians, modes and bounds of highest posterior density intervals at 95% (HPD95 in brackets) of the marginal posterior distributions of genetic correlation for age at first calving (AFC), calving interval (CI), gestation length (GL), and days open (DO).

Trait	Mean	Standard-deviation	Median	Credibility region (%)	
			_	2.5	97.5
AFC and CI	0.20	0.07	0.19	0.19	0.20
AFC and GL	0.12	0.05	0.12	0.12	0.13
AFC and DO	0.11	0.07	0.11	0.11	0.11
CI and GL	0.02	0.11	0.02	0.01	0.03
CI and DO	0.92	0.02	0.93	0.92	0.93
GL and DO	-0.21	0.11	-0.21	-0.22	-0.20

Estimate of posterior density and traces of genetic correlation between AFC and CI, AFC, and GL, AFC and DO, CI and GL, CI and DO, and GL and DO are shown in Figure 3.

Annual (birth year) direct genetic trends of breeding value of dam for AFC, CI, GL, and DO over 32 years are shown in Figure 4. Genetic trends for all traits were highly significant (p<0.0001) and showed coefficients of determination for AFC, CI, GL, and DO of 0.42, 0.21, 0.28, and 0.20, respectively.



(Continues)

125

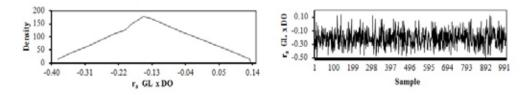


Figure 3. Estimates of posterior densities and traces of genetic correlation estimates (r_a) between age at first calving and calving interval (AFC x Cl), age at first calving and gestation length (AFC x GL), age at first calving and days open (AFC x DO), calving interval and gestation length (Cl x GL), calving interval and days open (Cl x DO), and gestation length and days open (GL x DO).

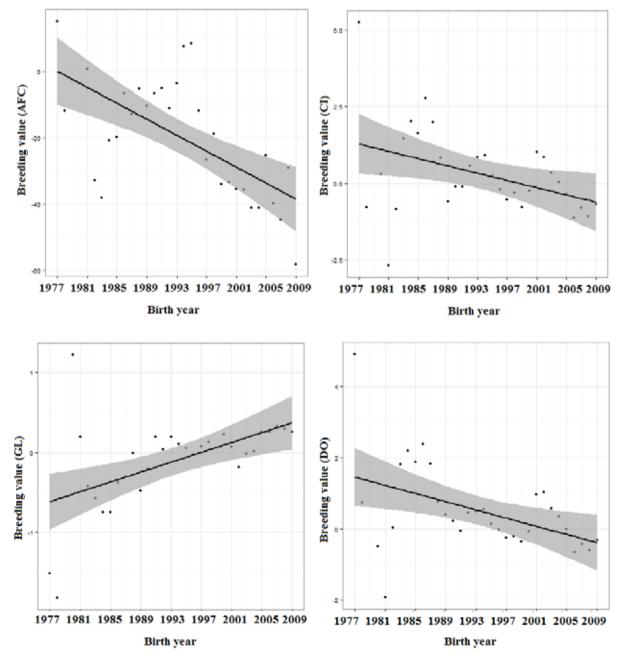


Figure 4. Genetic trends (days) for age at first calving (AFC), calving interval (CI), gestation length (GL), and days open (DO).

The low heritabilities for CI, GL, and DO were

associated with high environmental variance. This suggests that these traits were heavily influenced by

the extensive nutritional conditions, management, and

tropical climate, and that genetic improvement for

this trait would be slow. If nutrition and management

GL, and DO in this population.

Discussion

With the use of multiple-trait analyses, estimates of correlations between traits can be obtained, which is not possible with single-trait analyses. The samples obtained for the genetic correlations did not show wide dispersion, i.e. the oscillations remained stable, thus indicating that the burn-in period used in the analyses was adequate and allowed convergence of the chain (Gelfand and Smith, 1990).

Although the value for DO was above the ideal (60-90 d) for producing a calf/cow/year, particularly considering the long gestations, the genetic variability for this trait indicates the possibility of reducing this period. These results are in accordance with a previous report (Azevêdo *et al.*, 2006) that DO and GL averaged 165.76 ± 110.29 d and 295.03 ± 5.85 d, respectively. Therefore, the joint assessment of traits such as AFC, CI, GL, and DO are essential for the success of the selection process.

Age at first calving is routinely recorded and was genetically correlated with calving interval and has been often used to evaluate heifer fertility. Calving interval is the number of days between successive calvings and is also an easily measurable trait used as an indicator of female fertility. Although this measure has been a principal measure of reproductive health throughout the productive life of the cow, it may not be the most appropriate measure of overall reproductive ability. Some authors (Cammack et al., 2009; Gutiérrez et al., 2002) have reported that later age at first calving is associated with a decrease in lifetime productivity of the beef female. Therefore, due to the positively genetic correlation between AFC and CI, and the moderate heritability (0.36) for AFC, it should be possible to decrease both traits by selecting for lower AFC.

On the other hand, the 0.36 heritability estimate for AFC indicates that selection for this trait would likely result in a decrease in AFC over time. Other studies have also reported high variability in heritability estimates for this trait in Nellore cattle, i.e. 0.14, 0.09, 0.11, 0.26, 0.15 (Boligon *et al.*, 2007; Faria *et al.*, 2007; Boligon *et al.*, 2008; Pereira *et al.*, 2001; Laureano *et al.*, 2011; respectively). Our results indicate that age at first calving presents moderate heritability and is recommended as a selection criterion for sexual precocity. However, nutritional and reproductive management must also be adequate to obtain satisfactory responses.

The low heritability estimates for CI, GL, and DO indicate that significant improvement through selection will be attainable only through enhanced accuracy of selection by, for example, incorporating information on correlated traits (Makgahlela *et al.*, 2008). The genetic correlation between DO and CI was 0.92, while genetic correlations between DO and the other reproductive traits were low to negative (0.11 for AFC and -0.21 for GL, respectively).

The average breeding values for AFC, CI, GL, and DO were 2.082, 0.071, 0.019, and -0.049 kg, respectively, all highly significant (p<0.0001), which means that at least age at first calving, calving interval and days open have been used as selection criteria in this herd, and some improvement has been achieved on these traits. Over 32 years, AFC, CI, and DO decreased from 5.24 to -1.08 days, 15.03 to -58.01 days and 4.89 to -0.32 days per year, respectively. By contrast, gestation length increased from -1.52 to 0.26 days per year. Genetic trends were irregular for all traits -some years positive and some years negative. The trend for GL showed that there has been no selection for decreasing gestation length in this herd. This could be due to the fact that selection was mainly focused on production traits.

The decreasing trend observed for AFC and CI indicates an improvement in the genetic merit for these traits (Makgahlela *et al.*, 2008; Gunawan *et al.*, 2011a). Gunawan *et al.* (2011b) considered that this might be partly a correlated response to selection for increased daily gain. A possible cause of the undesirable trend in gestation length and of the marked fluctuation of values observed for AFC,

CI, and DO could be the intense selection to increase productive traits (Lopes *et al.*, 2011; Santos *et al.*, 2012; Lopes *et al.*, 2013), without giving attention to reproductive traits.

Selection for fewer days open would contribute towards shorter calving intervals because the genes that act on one trait also act on the other. However, selection for decreased gestation length could result in a greater number of days open due to the antagonism between these traits. Despite the favorable genetic correlations between age at first calving and calving interval, gestation length, and days open, respectively, and between calving interval and gestation length, the selection response for these traits would be low due to low heritabilities caused by the strong environmental influence on these variables. Overall, genetic trends for age at first calving, calving interval and days open decreased from 1977 to 2009. However, gestation length increased over the same period. Changes in management and environmental factors could rapidly improve reproductive performance of Polled Nellore herds. Genetic selection for these traits should produce a much slower but permanent response.

Acknowledgment

The authors thank the OB Ranch for kindly providing records and to ANCP (Brazilian Society of Breeders and Researchers) for providing pedigree data.

Conflicts of interest

The authors declare they have no conflicts of interest with regard to the work presented in this report.

References

Azevêdo DMMR, Filho RM, Lôbo RNB, Malhado CHM, Lôbo RB, Moura AAAM, Filho ECP. Desempenho reprodutivo de vacas Nelore no Norte e Nordeste do Brasil. Rev Bras Zoot 2006; 35:988-996.

Boligon AA, Rorato PRN, Albuquerque LG. Correlações genéticas entre medidas de perímetro escrotal e características produtivas e reprodutivas de fêmeas da raça Nelore. Rev Bras Zoot 2007; 36:565-571.

Boligon AA, Vozzi PA, Nomelini J, Rorato PRN, Bezerra LAF, Lôbo RB. (2008) Parâmetros genéticos para idade ao primeiro parto estimados por diferentes modelos para rebanhos da raça Nelore. Cien Rur 2008; 38:432-436.

Cammack KM, Thomas MG, Enns RM. Review: Reproductive Traits and Their Heritabilities in Beef Cattle. Ani Sci 2009; 25:517-528.

Faria CU, Magnabosco CU, Reyes A, Lôbo RB, Bezerra LAF, Sainz RD. Bayesian inference on field data for genetic parameters for some reproductive and related traits of Nellore cattle (*Bos indicus*). Genet Mol Biol 2007; 30:343-348.

Filho RAT, Torres RA, Lopes PS, Pereira CS, Euclydes RF, Araujo CV, Silva MA. Genetic trends in the performance and reproductive traits of pigs. Genet Mol Biol 2005; 28:97-102.

Gelfand AE, Smith AFM. Sampling-based approaches to calculating marginal densities. J Amer Stat Assoc 1990; 85:398-409.

Gunawan, A, Sari R, Parwoto Y, Uddin MJ. Non genetic factors effect on reproductive performance and preweaning mortality from artificially and naturally bred of Bali cattle. J Indon Trop Anim Agric 2011a; 36:1-8.

Gunawan A, Sari R, Parwoto Y, Uddin MJ. Genetic analysis of reproductive traits in bali cattle maintained on range under artificially and naturally bred. J Indon Trop Anim Agric 2011b; 36:152-158.

Gunski RJ, Garnero AV, Bezerra LAF, Corrado MP, Lôbo RB. Idade ao primeiro parto, período de gestação e peso ao nascimento na raça Nelore. Cien Agron 2001; 32:46-52.

Gutiérrez JP, Alvarez I, Fernández I, Royo LJ, Díez J, Goyache F. Genetic relationships between calving date, calving interval, age at first calving and type traits in beef cattle. Livest Prod Sci 2002; 78:215-222.

Laureano MMM, Boligon AA, Costa RB, Forni S, Severo JLP, Albuquerque LG. Estimativas de herdabilidade e tendências genéticas para características de crescimento e reprodutivas em bovinos da raça Nelore. Arq Bras Med Vet Zoot 2011; 63:143-152.

Lopes FB, Silva MC, Marques EG, Ferreira JL. Ajustes de curvas de crescimento em bovinos Nelore da região Norte do Brasil. Rev Bras Saud Prod Ani 2011; 12:607-617.

Lopes FB, Magnabosco CU, Paulini F, da Silva MC, Miyagi ES. Genetic analysis of growth traits in polled nellore cattle raised on pasture in tropical region using bayesian approaches. PLoS ONE 2013; 8(9):e75423.

Makgahlela ML, Banga CB, Norris D, Dzama K, Ngambi, JW. Genetic analysis of age at first calving and calving interval in South African Holstein cattle. Asian J AnimVet Adv 2008; 3:197-205.

Pereira E, Eler JP, Costa FAA e Ferraz JBS. Análise genética da idade ao primeiro parto e do perímetro escrotal em bovinos da raça Nelore. Arq Bras Med Vet Zoot 2001; 53:116-121.

Sanders JO. History and development of Zebu cattle in the United States. J Ani Sci 1980; 50:1188-1200.

Santos GCJ, Lopes FB, Marques EG, Silva MC, Cavalcante TV, Ferreira JL. Tendência genética para pesos padronizados aos 205, 365 e 550 dias de idade de bovinos nelore da região Norte do Brasil. Act Scient Ani Sci 2012; 34:97-101.

SAS - Institute Inc. Statistical Analysis System user's guide. Version 9.2 ed. SAS Institute Inc. Cary, North Carolina, USA, 2002.

Sorensen D, Gianola G. Likelihood, Bayesian, and MCMC methods in quantitative genetics. Springer, New York, NY, USA, 2002.

Van Tassell CP, Van Vleck LD. Multiple-trait Gibbs sampler for animal models: flexible programs for Bayesian and likelihoodbased (co)variance component inference. J Ani Sci 1996; 74:2586-2597.

Yagüe G, Goyache F, Becerra J, Moreno C, Sánchez L, Altarriba J. Bayesian estimates of genetic parameters for pre-conception traits, gestation length and calving interval in beef cattle. Ani Rep Sci 2009; 114:72-80.